TECHNICAL MANUAL

ARMY AMMUNITION DATA SHEETS:

MILITARY
PYROTECHNICS
(FEDERAL SUPPLY
CLASS 1370)

DISTRIBUTION STATEMENT A: Approved for public release; distribution is unlimited.

HEADQUARTERS, DEPARTMENT OF THE ARMY

JANUARY 1994

LIST OF EFFECTIVE PAGES

The portion of the text affected by the changes is indicated by a vertical line in the margin of the page. Changes to illustrations are indicated by a vertical line adjacent to the identification number.

Dates of issue for original and changed pages are:

Original...... 6 January 1994 Change 1.......... 14 February 2000

TOTAL NUMBER OF PAGES IN THIS PUBLICATION IS 101, CONSISTING OF THE FOLLOWING:

| Page | *Change |
|---------------|---------|
| No. | No. |
| Cover | 0 |
| A | 2 |
| В | 0 |
| i | 1 |
| ii | 2 |
| 1-1 thru 1-4 | 0 |
| 2-1 thru 2-10 | 0 |
| 3-1 thru 3-14 | 0 |
| 4-1 thru 4-32 | 0 |
| 5-1 thru 5-22 | 0 |
| 5-23 and 5-24 | 1 |
| 5-25 and 5-26 | 2 |
| 6-1 thru 6-10 | 0 |

^{*}Zero in this column indicates an original page.

THIS PAGE INTENTIONALLY LEFT BLANK

В

| CHANGE) | HEADQUARTERS |
|----------|---------------------------------|
|) | DEPARTMENT OF THE ARMY |
| NO. 2) | WASHINGTON, DC, 31 January 2002 |

ARMY AMMUNITION DATA SHEETS for MILITARY PYROTECHNICS (Federal Supply Class 1370)

DISTRIBUTION STATEMENT A: Approved for public release; distribution is unlimited.

TM 43-0001-37, dated 6 January 1994, is changed as follows:

- 1. File this change sheet in front of the publication for reference purposes.
- 2. Remove old pages and insert new pages as indicated below.
- 3. New or changed material is indicated by a vertical bar in the outer margin of the page.
- 4. Added or revised illustrations are indicated by a vertical bar adjacent to the illustration identification number.

| Remove Pages | Insert Pages |
|--------------|---------------|
| A and B | A and B |
| i and ii | i and ii |
| None | 5-25 and 5-26 |

By Order of the Secretary of the Army:

ERIC K. SHINSEKI General, United States Army Chief of Staff

Official:

JOEL B. HUDSON
Administrative Assistant to the
Secretary of the Army
0202906

DISTRIBUTION: To be distributed in accordance with the initial distribution number (IDN) 340854 requirements for TM 43-0001-37.

CHANGE

NO. 1

HEADQUARTERS DEPARTMENT OF THE ARMY Washington, DC, 14 February 2000

ARMY AMMUNITION DATA SHEETS FOR MILITARY PYROTECHNICS (Federal Supply Class 1370)

DISTRIBUTION STATEMENT A: Approved for public release; distribution is unlimited.

TM 43-0001-37, dated 6 January 1994, is changed as follows:

- 1. Remove old pages and insert new pages as indicated below.
- 2. New or changed material is indicated by a vertical bar in the margin of the page.
- 3. Added or revised illustrations are indicated by a vertical bar adjacent to the illustration identification number.

| Remove pages | <u>Insert pages</u> |
|--------------|---------------------|
| A and B | A and B |
| i and ii | i and ii |
| None | 5-23 and 5-24 |

File this change sheet in front of the publication for reference purposes.

By Order of the Secretary of the Army:

ERIC K. SHINSEKI General, United States Army Chief of Staff

Official:

JOEL B. HUDSON
Administrative Assistant to the
Secretary of the Army

0004607

Distribution:

To be distributed in accordance with initial distribution number (IDN) 340854, with requirements for TM 43-0001-37.

| Technical Manual |) | HEADQUARTERS |
|------------------|---|--------------------------------|
| |) | DEPARTMENT OF THE ARMY |
| No. 43-0001-37 |) | Washington, DC, 6 January 1994 |

ARMY AMMUNITION DATA SHEETS FOR MILITARY PYROTECHNICS (Federal Supply Class 1370)

REPORTING ERRORS AND RECOMMENDING IMPROVEMENTS

You can help improve this manual. If you find any mistakes or if you know of a way to improve the procedures, please let us know. You may mail, e-mail, or FAX your response. Mail your letter, DA Form 2028 (Recommended Changes to Publications and Blank Forms) or DA Form 2028-2 located in the back of this manual direct to: Commander, U.S. Army TACOM, Armament Research, Development and Engineering Center, ATTN: AMSTA-AR-WEL-S, Picatinny Arsenal, NJ 07806-5000. E-mail address is LSB@ PICA.ARMY.MIL. FAX number is Commercial (973) 724-4633, DSN 880-4633. A reply will be furnished to you.

| CHAPTER 1. | INTRODUCTION | <u>Page</u> |
|------------|--|---------------------------|
| | 1-1 Purpose | 1-1 1-1 |
| CHAPTER 2. | CARTRIDGES | |
| | Cartridge, Photoflash: M112A1, 1-, 2-, and 4-Second Delay Cartridge, Photoflash: Practice, M124 Cartridge, Photoflash: M123A1, 2-, 4-, and 6-Second Delay Cartridge, Photoflash: Practice, M121 | 2-5 2-7 |
| CHAPTER 3. | FLARES | |
| | Flare, Aircraft: Parachute, M9A1 | 3-5 3-7 3-9 3-11 |
| CHAPTER 4. | Signals, Illumination, Aircraft: Double Star, AN-M37A2; AN-M38A2, AN-M39A2; AN-M40A2, AN-M41A2 and AN-M42A2 | 4-5 |

^{*}This manual supersedes TM 43-0001-37 dated 18 February 1977, including all changes.

| CHAPTER 4. | SIGNALS - Continued | Page |
|------------|---|------|
| | Signals, Illumination, Ground: Green Star, Parachute, M19A2 and AN-M19A2B2 | 4-9 |
| | Signal, Illumination, Ground: Red Star, Parachute, M131 | |
| | Signals, Illumination, Ground: Clusters, Green Star, M125A1; Red Star, M158; White Star, M159 | |
| | Signals, Illumination, Ground: Parachutes, Red Star, M126A1; White Star, M127A1; Green Star, M195 | |
| | Signals, Illumination, Ground: Red, M187; White, M188; Green, M189; Amber, M190 | |
| | Signal, Illumination, Marine: Two-Star, Red, AN-M75 | |
| | Signal Kits, Personnel, Distress: Red, M185 and Various Colors, M186 | 4-21 |
| | Signal Kit, Personnel Distress: Foliage Penetrating, Red, M260 | 4-23 |
| | Signal, Smoke and Illumination, Marine: AN-MK13, MOD 0 | 4-25 |
| | Signals, Smoke, Ground: Red, M62; Yellow, M64; Green, M65; Violet, M66 | 4-27 |
| | Signals, Smoke, Ground: Parachute, Green, M128A1; Red, M129A1; Yellow, M194 | 4-29 |
| | Signals, Smoke, Ground: White, M166; Green, M167; Red, M168; Yellow, M169 | |
| CHAPTER 5. | SIMULATORS Simulator, Atomic Explosion: M142 | 5.3 |
| | Simulators, Explosive Boobytrap: Flash, M117; Illuminating, M118; Whistling, M119 | |
| | Simulator, Flash, Artillery: M110 | |
| | Simulator, Flash, Artillery: M21 | |
| | Simulator, Hand Grenade: M116A1 | |
| | Simulator, Launching, Anti-Tank, Guided Missile and Rocket, M22 | |
| | Simulator, Projectile, Air Burst: M27A1B1 | |
| | Simulator, Projectile, Air Burst: M74A1 and M74 | 5-17 |
| | Simulator, Projectile, Air Burst: Charge, Smoke Puff, White | 5-19 |
| | Simulator, Projectile, Ground Burst: M115A2 | |
| | Simulator, Tank, Main Gun, Signature (MGSS): M30 | |
| | Simulator, Direct-Indirect Fire Cue (DIFCUE): M31A1 | 5-25 |
| CHAPTER 6. | MISCELLANEOUS | |
| | Detonation Simulator, Explosive: M80 | |
| | Fusee, Warning, Railroad: Red, M72 | |
| | Marker, Location, Marine: Dye, AN-M59 Starter, Fire: M2 | |

CHAPTER 1 INTRODUCTION

1-1. PURPOSE

This manual is a reference handbook published as an aid in planning, training, and identification of military pyrotechnics. It is not to be used as authorization for requisitioning, stockage, or issue of this materiel.

1-2. SCOPE

- a. For each item of materiel, there are illustrations and descriptions together with characteristics and related data. Included in the related data are weights, dimensions, performance data, packing, shipping and storage data, type classification, and logistics control codes (LCC).
- b. Information concerning supply, operation, and maintenance of the items will be found in the publications referenced for those items. A complete listing of these publications is maintained in DA Pam 310 series indexes.
- c. Within this manual, items with the following typeclassifications are included:
 - (1) Standard (LCC-A, LCC-B).

- (2) Contingency (CON).
- (3) Limited Procurement (LP).
- (4) Reclassified obsolete (OBS) for regular Army use, but used by National Guard or Reserve units.
- (5) Reclassified OBS for all Army use, but used by Marine Corps, Air Force or Navy.
- (6) Reclassified OBS, no users, but US stock remain.
- (7) Items with the following type-classification are \underline{not} included: Reclassified OBS for US use. No US stocks remain. (Foreign use or stock may remain.)
- d. Numerical values, such as weights, dimensions, candlepower, etc., are nominal values, except when specified as maximum or minimum. Actual items may vary slightly from these values. Allowable limits can he obtained from the drawings indicated in the data sheets.

1-3. METRIC CONVERSION CHART

For approximate conversions to/from metric measures see figure 1-1.

METRIC CONVERSION CHART

| Approximate Conversions to Metric Measures | | | Approximate Conversions to Metric Measures | | | | | | | |
|--|-----------------------|----------------|--|----------|-----------------|----------------|-------------------------------------|----------------|----------------|------------------------|
| Symbo I | When You Know | Multiply By | y To F | ind | Symbo I | Symbo I | When You Know | Multiply By | To Find | Symbo I |
| | | LENGTH | 1 | | | | | LENGTH | | |
| in. | inches | 2.5 | centim | eters | cm | mm | millimeters | 0.04 | inches | in. |
| ft | feet | 30.00 | centim | eters | cm | cm | centimeters | 0.4 | inches | in. |
| yd | yards | 0.9 | meters | 3 | m | m | meters | 3.3 | feet | ft |
| mi | miles | 1.6 | kilome | ters | km | km | kilometers | 0.6 | miles | mi |
| | | AREA | | | | | | AREA | | |
| in ² | square inches | 6.5 | sq cen | timeters | cm ² | cm | square centimete | rs 0.16 | square inches | in ² |
| ft ² | square feet | 0.09 | sq me | ters | m^2 | m^2 | square meters | 1.2 | square yards | yd^2 |
| yd ² | square yards | 0.8 | sq me | ters | m^2 | km^2 | square kilometers | 0.4 | square miles | mi ² |
| mi ² | square miles | 2.6 | sq kilo | meters | km ² | ha | hectares (10.000m ²) | 2.5 | acres | |
| | acres | 0.4 | hectar | es | ha | | | | | |
| | | WEIGHT | - | | | | | WEIGHT | | |
| oz | ounces | 28.0 | grams | | g | g | grams | 0.035 | ounces | oz |
| lb | pounds | 0.45 | kilogra | ıms | kg | kg | kilograms | 2.2 | pounds | lb |
| | short tons (20 lb) | 00 0.9 | tonnes | 3 | t | t | tonnes (1000kg) | 1.1 | short tons | |
| | · | VOLUME | = | | | | | VOLUME | | |
| tsp | teaspoons | 5.00 | millilite | are | ml | ml | milliliters | 0.03 | fluid ounces | fl oz |
| Tbsp | tablespoons | 15.00 | millilite | | ml | 1 | liters | 2.1 | pints | pt |
| fl oz | fluid ounces | 30.00 | millilite | | ml | <u>'</u> | liters | 1.06 | quarts | qt |
| C | cups | 0.24 | liters | 113 | 1 | ' ' | liters | 0.26 | gallons | |
| pt | pints | 0.24 | liters | | · | m ³ | cubic meters | 35.00 | cubic feet | gal ft ³ |
| • | quarts | 0.47 | liters | | | m ³ | cubic meters | 1.3 | cubic yards | yd ³ |
| qt gal | gallons | 3.8 | liters | | ! | 111 | CUDIC MELEIS | 1.3 | ouble yalus | yu |
| gai ft ³ | cub feet | 0.03 | cubic r | matars | m ³ | | | | | |
| yd ³ | cubic yards | 0.76 | cubic r | | m ³ | | | | | |
| | T x / | IDEDATURE | | | | | TEAN | DEDATURE | | |
| | When You | IPERATURE | | | <u> </u> | | When You | PERATURE | | |
| Symbo I | Know | Subtract N | Multiply | To Find | Symbo I | Symbo I | Know S | Subtract Mu | Itiply To Find | Symbo I |
| °F | Fahrenheit | 32 b | y 0.55 | Celsius | °C | °C | Celsius | 1.8 | 32 Fahrenheit | °F |

Figure 1-1. Metric Conversion Chart.

1-4. QUANTITY-DISTANCE CLASSES AND STORAGE COMPATIBILITY GROUPS

Quantity-Distance (QD) classes and Storage Compatibility groups (SCG) listed in this manual are changed. For conversion to new system see Table 1-1, below.

Table 1-1. Quantity-Distance Classes and Storage Compatibility Groups

| Quantity-distance hazard class ¹ / | | Storage compatibility group ¹ / ³ / |
|---|--------------------|---|
| Old | New ² / | Typical - New |
| 8 | 6.1 | |
| 7 | 1.1 | D |
| 6 | 1.2(18) | E |
| 5 | 1.2(12) | |
| 4 | 1.2(08) | F |
| 3 | 1.2(04) | G |
| 2 | 1.3 | G |
| 1 | 1.4 | S |

NOTES:

- 1/ New QD and SCG's are compatible with classes used by NATO nations.
- ²/ Numbers in parentheses are minimum distances x 100 feet to protect against specific fragment hazards and vary with items and types of ammunition. (Refer to TM 9-1300-206.)
- ³/ There is no simple conversion from old SCG's to new system. The SCG groups listed in this column are typical for the majority of items in the corresponding listed QD class but do not apply to every individual item in the class. For SCG of individual items refer to TM 9-1300-206.

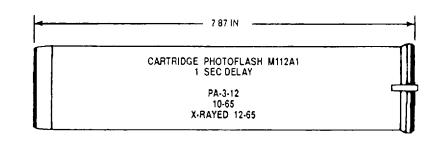
THIS PAGE INTENTIONALLY LEFT BLANK

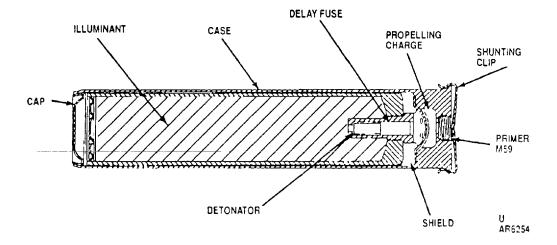
CHAPTER 2

CARTRIDGES

THIS PAGE INTENTIONALLY LEFT BLANK

CARTRIDGE, PHOTOFLASH M112A1, 1-. 2-, AND 4-. SECOND DELAY





Type Classification:

Std AMCTC 36841 (1 Sec Delay)
OBS AMCTC 6418 (2 Sec Delay)
OBS MSR 11756003 (4 Sec Delay)

Use:

This cartridge is used to provide illumination for night aerial photographic reconnaissance.

Description:

The cartridge has a cylindrical aluminum case designed for electric firing from an aircraft multi-barrel ejector. Successive round fire control is by an intervalometer to time flashes with camera exposure requirements. Assembled in the base of the cartridge

case is in electric primer; a black powder propelling charge, a primer shield assembly, and gas-check wads. The remaining space is occupied by a photoflash charge case with a built-in delay fuse and detonator. The delay time of the fuse is marked on the cartridge case. The cartridge is stored and shipped with a metal shunting clip over the base to protect the primer form accidental firing.

Functioning:

The electrically fired primer ignites the propelling charge. The propelling charge ignites the delay fuse and ejects the photoflash flash case from the cartridge case. At the end of the delay time, the delay fuse ignites the detonator, which ignites the photoflash charge, and the photoflash case explodes to produce a flash brilliant enough for night aerial photography.

<u>Difference Among Models:</u>

Three time delay options are available.

Tabulated Data:

| NSN's: | |
|-------------------------|--------------------|
| 1 sec delay | 1370-00-028-5923 |
| 2 sec delay | 1370-00-028-5924 |
| 4 sec delay | 1370-00-028-5925 |
| Weight loaded | 1.0 lb |
| Length (w/o shunting | 7.73 in. |
| clip) Diameter | 1.57 in. |
| Method of actuation | Fired from multi- |
| | barrel ejector |
| Body material | Aluminúm |
| Color | Aluminum w/black |
| | markings |
| Pyrotechnic charge: | |
| Type | Photoflash powder |
| Weight | 7 oz |
| Propelling charge: Type | Black powder |
| Weight | 35 grains |
| Primer | Electric, M59 |
| Performance: | , |
| Delay | 1, 2, or 4 sec |
| Burning time | 0.04 sec |
| Candlepower | 100,000,000 (peak) |
| Candleseconds | 1,200,000 |

| *Packing | 10 per carton; 4 cartons per wooden box |
|---------------|---|
| *Packing box: | |
| Weight | 75 lb |
| Dimensions | 19-5/8 x 11-1/2 x |
| | 11-13/32 in. |
| Cube | 1.5 cu ft |

*NOTE:

See SC 1340/98 IL for complete packing data including NSN's.

Shipping and Storage Data:

| Quantity-distance class | 7 |
|-----------------------------|-----------------|
| Storage compatibility group | Q |
| DOT shipping class | EXPLOSIVE A |
| DOT designation | EXPLOSIVE BOMBS |

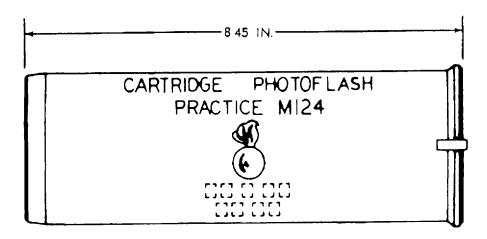
DODAC:

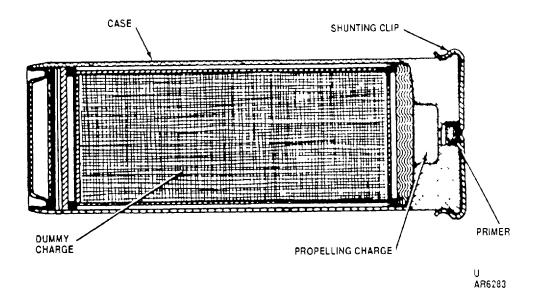
| 1370-L135 |
|-----------|
| 1370-L136 |
| 1370-L137 |
| 8848546 |
| |

References:

AMC-P 700-3-5 TM 9-1370-203-20&P TM 9-1370-203-34&P

CARTRIDGE. PHOTOFLASH PRACTICE, M124





Type Classification:

Std OTCM 36841.

Use:

For training in the use of M1123A1 photoflash cartridges.

Description:

The cartridge has a cylindrical aluminum case designed for electrical firing from an aircraft multi-barrel ejector. Assembled in the base of the cartridge case is an electric primer and a black powder propelling charge. The remaining space is occupied by a dummy charge consisting of an inert charge loaded in a metal can. The cartridge is equipped with a shunting clip over the base

to protect the primer from accidental firing during storage, shipping, and handling.

Functioning:

The electrically fired primer ignites the propelling charge, which ejects the dummy charge.

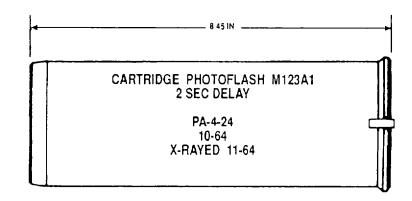
Tabulated Data:

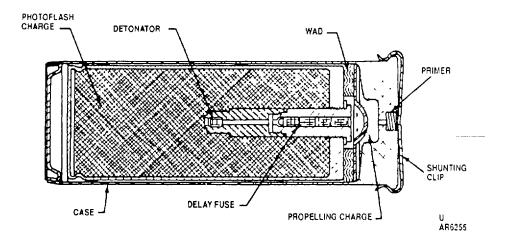
| NSN | 1370-00-028-5929 |
|---------------------|-------------------|
| Weight loaded | 4.3 lb |
| Length | 8.45 in. |
| Diameter | 2.88 in. |
| Method of actuation | Fired from multi- |
| | barrel ejector |
| Body material | Aluminum |

| Color | Aluminum w/black markings | | |
|------------------------|---------------------------|-----------------------------|----------------|
| Pyrotechnic charge: | G | Shipping and Storage Data: | |
| Туре | Inert composition | | |
| Weight | 2.6 lb | Quantity-distance class | 2 |
| Propelling charge: | | Storage compatibility group | N |
| Туре | Black powder | DOT shipping class | EXPLOSIVE B |
| Weight | 44 grains | DOT designation | SPECIAL FIRE- |
| Primer | Electric, M59 | | WORKS HANDLE |
| *Packing | 3 per carton; 4 cartons | | CAREFULLY |
| | per wooden box | | KEEP FIRE AWAY |
| *Packing Box: | | DODAC | 1370-L142 |
| Weight (with contents) | 74.4 lb | Drawing number | 8847565 |
| Dimensions | 18-5/8 x 12-1/4 x | | |
| | 12-1/32 in. | References: | |
| Cube | 1.7 cu ft | | |
| | | AMC-P 700-3-5 | |
| *NOTE | : | TM 9-1370-203-20&P | |
| See SC 1340/98 IL | for complete | TM 9-1370-203-34&P | |

See SC 1340/98 IL for complete packing data including NSN's.

CARTRIDGE, PHOTOFLASH: M123A1, 2, 4, AND 6-SECOND DELAY





Type Classification:

Std OTCM 36841.

<u>Use:</u>

To provide illumination for night aerial photographic reconnaissance.

Description:

The cartridge has a cylindrical case designed for electrical firing from an aircraft multi-barrel ejector. Successive round fire control is by an intervalometer to time flashes with camera exposure requirements. The case contains an inner aluminum cylinder housing the photoflash charge and a delay fuse. The black powder propelling charge is contained at the base of the

photoflash cartridge case. A gas check wad separates these components. The delay fuse is assembled with a detonator and extends into the center of the photoflash charge. An M59 electric primer is fitted into the base of the cartridge case. The cartridge is stored and shipped with a metal shunting clip over the base to protect the primer from accidental firing.

Functioning:

The primer is fired by an electric current timed by the intervalometer in the aircraft. The primer ignites the propelling charge. The propelling charge ejects the inner photoflash charge case out of the cartridge case and ignites the delay fuse. At the end of the delay time, the delay fuse ignites the detonator and the detonator ignites the photoflash charge. The resultant explosion produces a flash brilliant enough for photography of the terrain.

<u>Difference Among Models:</u>

Three time delay options are available: 2, 4, or 6 seconds.

Tabulated Data:

| NSN's: 2 sec delay 4 sec delay 6 sec delay Weight loaded Length Diameter | 1370-00-901-0605 1370-00-901-0604 1370-00-901-0603 4.3 lb 8.45 in. 2.88 in. |
|--|--|
| Method of actuation | Fired from multi- barrel ejector |
| Body material Color markings | Aluminum Aluminum w/black |
| Pyrotechnic charge: Type Weight | Photoflash powder 700 grams |
| Propelling charge: Type Weight Primer | Black powder 93 grains Electric, M59 |
| Delay Burning time Candlepowder | 2, 4, or 6 sec 0.04 sec 400,000,000 (peak) |

| *Packing | 3 per carton; 4 cartons per wooden box |
|---------------|--|
| *Packing box: | |
| Weight | 74.4 lb |
| Dimensions | 17-7/8 x 12-1/4 x |
| | 12-1/32 in. |
| Cube | 1.7 cu ft |

*NOTE:

See SC 1340/98 IL for complete packing data including NSN's.

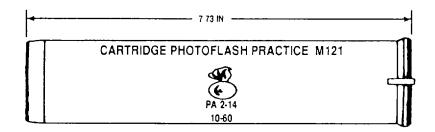
Shipping and Storage Data:

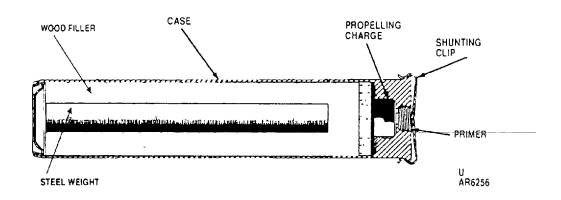
| Quantity-distance class | 7 |
|-----------------------------|-----------------|
| Storage compatibility group | Q |
| DOT shipping class | EXPLOSIVE A |
| DOT designation | EXPLOSIVE BOMBS |
| DODAC: | |
| 2 sec | 1370-L139 |
| 4 sec | 1370-L140 |
| 6 sec | 1370-L141 |
| Drawing number | 8847519 |
| = | |

References:

AMC-P 700-3-5 TM 9-1370-203-20&P TM 9-1370-203-34&P

CARTRIDGE, PHOTOFLASH: PRACTICE, M121





Type Classification:

Std OTCM 36841.

Use:

For training in the use of M112A1 photoflash cartridges.

Description:

The cartridge has a cylindrical aluminum case designed for electrical firing from an aircraft multi-barrel ejector. Assembled in the base of the cartridge case are an electric primer and a black powder propelling charge. The remaining space is occupied by a dummy charge of softwood filler weighted with a steel bar. The cartridge is equipped with a metal shunting clip over the base to

protect the primer from accidental firing during storage shipping, and handling.

Functioning:

The electrically fired primer ignites the propelling charge, and ejects the dummy charge from the cartridge case.

Tabulated Data:

| NSN | 370-00-305-0878 |
|---------------------|-------------------|
| Weight loaded | 1 lb |
| Length | 7.73 in. |
| Diameter | 1.57 in. |
| Method of actuation | Fired from multi- |
| | barrel ejector |
| Body material | Aluminum |
| Color | Aluminum w/black |
| | marking |
| | |

Dummy charge: **Shipping and Storage Data:** Type..... Wood filler Weight 7 oz Quantity-distance class 2 Storage compatibility group Propelling charge: Ν Type..... Black powder DOT shipping class **EXPLOSIVE B** Weight 35 grains DOT designation..... SPECIAL FIRE-Primer Electric, M59 **WORKS HANDLE** *Packing..... 10 per carton; CAREFULLY 4 cartons per **KEEP FIRE AWAY** wooden box DODAC..... 1370-L138 Packing Box: Drawing number 8848551 Weight (with contents) 75 lb Dimensions 19-5/8 x 11-1/2 x References: 11-13/32 in.

*NOTE:

1.5 cu ft

Cube

See SC 1340/98 IL for complete packing data including NSN's.

AMC-P 700-3-5 TM 9-1370-203-20&P

TM 9-1370-203-34&P

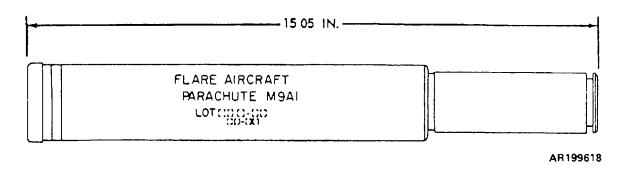
CHAPTER 3

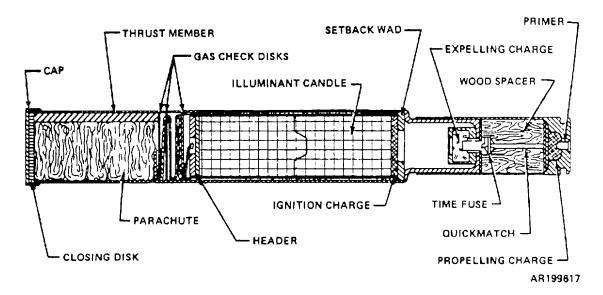
FLARES

3-1

THIS PAGE INTENTIONALLY LEFT BLANK

FLARE, AIRCRAFT: PARACHUTE, M9A1





Type Classification:

Obs MSR 11756003.

Use:

To provide illumination for aerial reconnaissance.

Description:

The flare and propelling charge is housed in an aluminum tube having two diameters. The smaller base end contains a percussion primer, propelling charge, wooden spacer, and expelling charge. A quickmatch extending through the spacer connects the propelling charge with a time fuse for the expelling charge. The base of the illuminant candle has an ignition charge to receive flame from the expelling charge, and a setback wad for protection against shock. At the top of the

illuminant a fireclay header, gas check wad, and 3 gas check disks protect the parachute from the burning illuminant. A thrust member is installed longitudinally alongside the parachute in the top end of the tube to protect the parachute from compression. A cap is used to close the assembly

Functioning:

The firing pin of the pistol strikes the primer, the propelling charge is ignited The propelling charge ignites the quickmatch and projects the flare case assembly containing the expelling charge, illuminate candle, and parachute some 80 feet from the aircraft. time, the delay fuse ignites the expelling charge, and the candle, parachute assembly is blown out through the end of the tube Simultaneously: the expelling charge ignites the illuminant. The parachute opens upon leaving the case to lower the flare slowly.

 Tabulated Data:
 *Packing Box:

 Weight
 50 lb

 NSN
 1370-00-984-4472
 Dimensions
 18-15/16 x 15-1/16

 Weight loaded
 2.11 lb
 x 9-5/32 in.

 Length
 15.05 in.
 Cube
 1.5 cu ft

Color Aluminum w/black markings Shipping and Storage Data:

 Type
 Black powder
 KEEP FIRE AWAY

 Weight
 30 grains
 DODAC
 1370-L389

 Primer
 Percussion, M39A1
 Drawing number
 88,18573

 Performance:
 Spec number
 MIL-F-20531

 Delay......
 2.5 sec

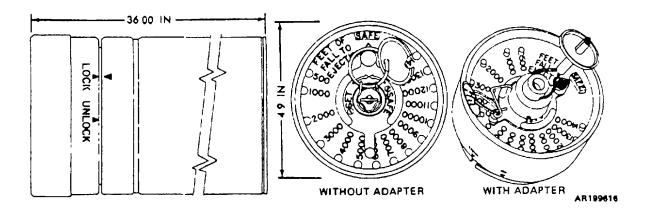
 Burning time
 60 to 80 sec

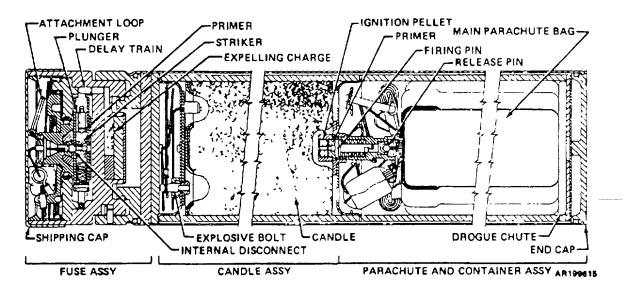
 Candlepower....
 60,000

Pyrotechnic charge:

References:

FLARE, AIRCRAFT: PARACHUTE, MK45 MOD O AND MOD O W/ADAPTER





Type Classification:

LP AMCTC 7078. LP Ext AMCTC 8152. Std AMCTC 9013.

Use:

Released from aircraft for battlefield illumination, target marking, and reconnaissance. Restricted to launch from aircraft operating below 70 knots indicated air speed.

Description:

The complete flare is approximately 36 inches long and 4.9 inches in diameter. It has two separate major subassemblies. One is a hermetically sealed MK364 flare fuze assembly that is approximately 3-1/2 inches long. The other is a hermetically sealed flare and outer container assembly that is approximately 33-3/4

inches long. This outer container assembly contains a parachute and container assembly and a candle and suspension assembly A decal on the outer container body states fuze setting and safing information. A setting dial located on the flare fuze indicates fuze setting positions in terms of feet of free fall. This fuze assembly contains an initiator assembly, a time delay fuse cord, and a black powder ejection pellet.

Functioning:

When the flare is launched, a launched exerts a pull force on a toggle and disconnect pin loop to free the disconnect pin. Removal of the disconnect pin frees a spring loaded striker to initiate a primer located in a plunger. Simultaneously, this primer ignites a 2 second fixed delay element and drives the plunger into a time delay fuse. The time fuse ignites the expelling charge which, in turn, ejects the candle and parachute assemblies from the outer

container. A drogue parachute deploys and pulls the main parachute from its bag. When this main parachute deploys, a pull force is applied to a candle ignition system by one of its suspension cables. This action starts the candle burning. Near the end of the candle burning time, enough heat to activate an explosive bolt is created. Once this bolt explodes one of the parachute suspension lines is freed. This loose line allows the parachute canopy to collapse which, in turn, causes the parachute to fall to the ground quicker than a non-collapsed parachute canopy.

Difference Between Models:

Addition of the adapter to the MK364 Mod O fuze permits the flare to be launched from an M19 flare dispenser. Both models can be hand launched and have the same flare and outer container assembly

Tabulated Data:

| NSN | 1370-00-088-5658 (L473) MK45 Mod O 1370-00-461-1526 (L424) MK45 Mod O w/adapter |
|--------------------------|---|
| Weight loaded | 28.0 lb nom |
| Length Diameter | 36.0 in. 4.87 in. |
| Method of actuation | Deploy from aircraft |
| | L473: launched by |
| | hand only, L424: |
| | launched through M19 flare dispenser or by |
| | hand |
| Body material | Aluminum |
| Color | Black markings on aluminum |
| Pyrotechnic charge: | |
| Type | Illuminant composition |
| Weight Expelling charge: | 17.6 lb |
| Type | Black powder pellet |
| Weight | 10 grams |
| Fuze | Flare Fuze MK364 Mod 0-2127860 |
| | Flare Fuze MK364 |
| | Mod O w/adapter |

2128088

| Performance: | |
|--------------|------------------------|
| Delay | 2.0 sec min MK45 |
| | Mod O 3.0 sec min. |
| | MK45 Mod O |
| | w/adapter |
| Burning time | 210 sec nom |
| Candlepowder | 2 million nom |
| *Packing | The shipping container |
| ű | is made up of molded |
| | polystyrene upper and |
| | lower halves secured |
| | with tape. Each con- |
| | tainer holds 2 flares |
| Weight | 59.7 lb |
| Dimensions | 44-1/4 x 14-1/4 x |
| | 6-1/2 in. |
| Cube | 2.37 cu ft |

*NOTE:

See SC 1340/98 IL for complete picking data including NSN's.

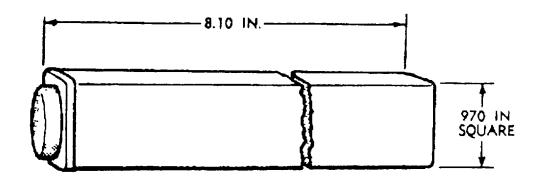
Shipping and Storage Data:

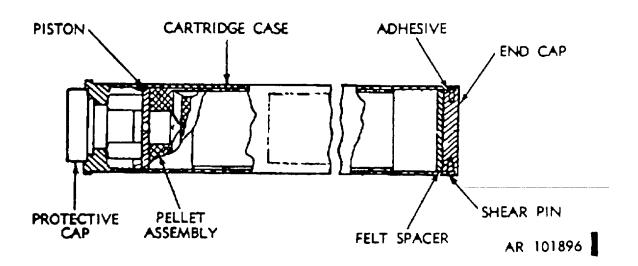
| Quantity-distance class Storage compatibility group | 1.3 G |
|--|------------------|
| DOT shipping class | Explosive B |
| DOT designation | SPECIAL FIRE- |
| | WORKS HANDLE |
| | CAREFULLY |
| | KEEP FIRE AWAY |
| DODAC | 1370-L473 (MK45 |
| | Mod 0) 1370-L424 |
| | (MK45 Mod O with |
| | àdapter |
| Drawing number | 2141527 (MK45 |
| 3 | Mod 0) 2816233 |
| | (MK45 Mod O with |
| | adapter |

References:

AMC-P 700-3-5 TM 9-1370-201-20&P TM 9-1370-203-34&P

FLARE, AIRCRAFT: COUNTERMEASURE, M206





Type Classification:

Std LCC-A.

Use:

The flares are dispensed from aircraft to decoy infrared seeking missile threats away from aircraft.

Description:

The flare consists of an aluminum case which houses the flare pellet, piston, and end cap. The flare is approximately 8 inches long and has a square .97 x .97-

inch cross-section and weighs approximately 0.43 pounds per unit. The payload composition consists of magnesium, teflon and a binder.

Functioning:

The flanged base of the cartridge case has a preformed hole to enable insertion of the M796 impulse cartridge. The impulse cartridge is fired by an electrical impulse. Expanding hot gas, developed by the impulse cartridge, causes the piston to expel the flare pellet from the cartridge case; simultaneously, the flare pellet is ignited.

Tabulated Data:

1370-01-048-2138 NSN Weight loaded 0.43 lb Length..... 8.10 in. Width..... 0.97 in. Height..... 0.97 in. Method of Actuation Dispensed from Impulse Charge M796 Body Material Aluminum Color Anodized metallic yellow/brown Pyrotechnic charge: Type..... Magnesium/teflon (pellet form) Weight 150 grams (5.3 oz) Expelling charge: Type..... Hercules Bulls Eye smokeless powder Weight 0.25 grams Packing 100 per box (2 metal cans of 50 each)

| Packing box | Pac | king | box |
|-------------|-----|------|-----|
|-------------|-----|------|-----|

Weight 67 lb

Dimensions 14-1/2 in. x 13 in. x 11 in.

Cube...... 1.3 cu ft

Shipping and Storage Data:

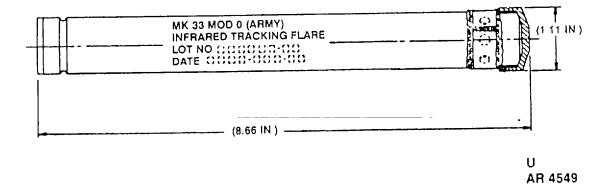
DOT markings SPECIAL FIRE-WORKS HANDLE

CAREFULLY KEEP FIRE AWAY

References:

TM 9-1095-206-13&P

FLARE, BALLISTIC AERIAL TARGET; INFRARED TRACKING MK33, MOD 0



Type Classification:

Std December 30, 1992

Use:

The MK33, MOD 0 Flare is strapped to a 2.75-inch rocket motor to increase the infrared signature. Two flares are used and up to five rocket motors. The rocket motors and flares are assembled to the ballistic aerial target and launched to provide an aerial target during air defense gunnery training.

Description:

The flare consists of a steel case housing the flare composition. The steel case contains holes projecting radially at one end with aluminum tape used as a sealer over them. The flare is approximately 8-5/8 inches long and 1 inch in diameter. The flare composition consists of magnesium, teflon, and rubber binder.

Functioning:

The flare is clamped to a 2.75-inch rocket with the aluminum taped end aft of rocket motor. The rocket motor flame burns through the aluminum tape to initiate the flare composition. The flare provides the infrared signature needed for heat-seeking munitions. The flare also provides a source of light for day and night operations.

Tabulated Data:

| NSN | 1370-01-208-0686 0.625 lb 8.66 in. 1.11 in. |
|---------------------|--|
| Method of actuation | 2.75 inch rocket motor |
| Body material | Steel |
| Color | Not painted |
| Pyrotechnic Charge: | |
| Туре | Magnesium |
| Weight | 125 g |
| | |

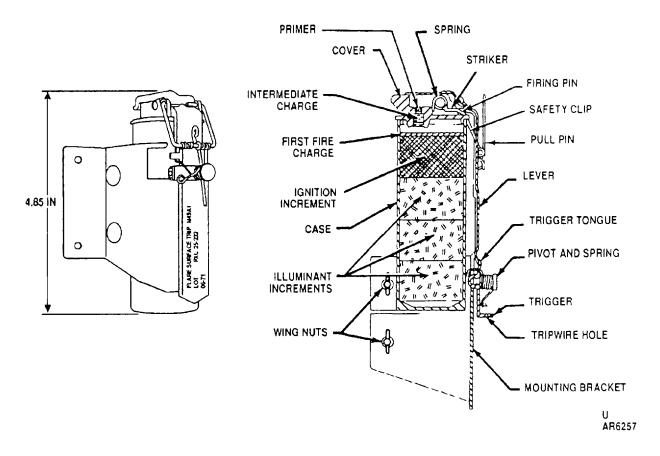
50 per box (2 metal DODAC..... 1370-L477 Packing M2A1 cans of 25 Drawing number 9387055 each) Packing box: UN markings: Proper shipping name Weight 55.5 lb FLARES, AERIAL Dimensions 14 x 12 in. x 8 in. Identification No..... UN 0093 Cube 0.93 cu ft POP marking ž µC1/Y29SS** ž USA/DOD AYD 12597933 Packing drawing

Shipping and Storage Data:

 References:

TM 9-1370-203-20&P TM 9-1370-203-34&P TM 9-1370-418-14

FLARE, SURFACE: TRIP, M49A1



Type Classification:

Std OTCM 37523.

Use:

To give warning of infiltrating troops by illuminating the field of the advancing enemy.

Description:

The trip flare consists of an illuminant assembly, cover loading assembly, and mounting bracket assembly. The illuminant assembly is an aluminum case containing an ignition increment and three illuminant increments. The waterproof cover loading assembly contains a percussion primer, intermediate charge and a springloaded striker. The mounting bracket holds the illuminant assembly in the position desired. Two carriage bolts with wing,, nuts are provided to tighten the sleeve, and a flange with two nail holes is included for vertical mounting. The base of the bracket is pointed for inground installation. The trigger is attached to the exterior of the mounting bracket. The lever is hinged to the cover and is held in position by the safety clip when unarmed.

The flare is armed by attaching a trip wire to either the trigger or pull pin.

Functioning:

A pull on the trip wire causes either the trigger tongue or pull pin to release the lever, which in turn permits the firing pin to strike the primer. The primer sets off the intermediate charge, and the intermediate charge ignites the first-fire composition on the ignition increment of the flare. The trip flare will provide a light intensity exceeding 35,000 candlepower for approximately one minute.

Tabulated Data:

| NSN | 1370-00-752-8060 |
|---------------------|--------------------|
| Weight loaded | 0.75 lb |
| Length | 4.85 in. |
| Diameter | 3.10 in. |
| Method of actuation | Trip wire (50 ft) |
| Body material | Aluminum |
| Color | Olive drab w/black |
| | markings |

Pyrotechnic charge: Type..... Illuminant composition Weight 5 oz (Illuminant) Percussion M42 Primer Performance: Delay..... 0 sec 55 sec minimum Burning time Average candlepower 35.000 minimum *Packing..... 32 per box; 32 per inner pack *Packing Box: Weight 62 lb Dimensions 20-7/16 x 15-5/6 x 12-25/32 in. Cube 2.3 cu ft.

*NOTE:

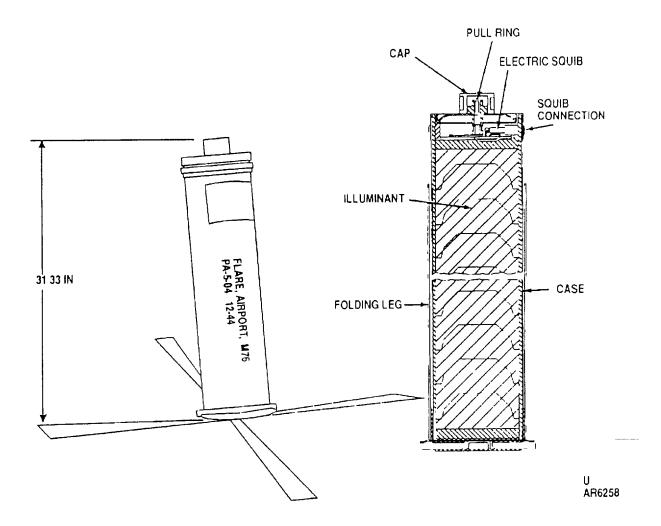
See SC 1340/98 IL for complete packing data including NSN's.

Shipping and Storage Data:

References:

AMC-P 700-3-5 TM 9-1370-203-20&P TM 9-1370-203-34&P

FLARE, SURFACE: AIRPORT, M76



Type Classification:

Obs MSR 11756003.

Use:

To illuminate runways or landing areas for aircraft operating at night.

Description:

The flare consists of a metal tube filled with an illuminant charge, and with an igniter assembly at the top end. The tube is held upright by four folding legs. The igniter may be initiated either by an electric squib in the assembly or manually by a lanyard and pull ring

connected with a firing pin. As shipped, the igniter assembly is protected by a plastic cap, and the support legs are folded. The pull ring lanyard, wire lead from the electric squib, land the legs are secured by adhesive tape. A label specifying operating instructions is affixed near the top of the container.

Functioning:

The primer may be initiated either by an electric current to the firing squib or manually by a quick pull on the lanyard to operate the firing pin. The primer ignites a first-fire charge at the top of the illuminant candle to ignite the illuminant composition. The flare provides a minimum of 500,000 candlepower for 5 to 7 minutes. Visibility of the flare is up to 30 miles on a clear night.

Tabulated Data:

NSN 1370-00-028-5941 Weight loaded 27.6 lb Length 31.3:3 in. Diameter 4.26 in. Method of actuation Manually or electric squib Body material Zinc Color Olive drab w/black markings Pyrotechnic charge: Type..... Illumination composition Weight 20 lb Primer Percussion Performance: Delay..... 0 sec 300 to 420 sec Burning time Candlepowder..... 600.000 to 850.000 *Packing..... 1 flare per box *Packing Box: Weight 42 lb Dimensions 35-3/4 x 6-9/16 x 7-7/32 in. Cube 1.0 cu ft

*NOTE:

See SC 1340/98 IL for complete packing data including NSN's.

Shipping and Storage Data:

References:

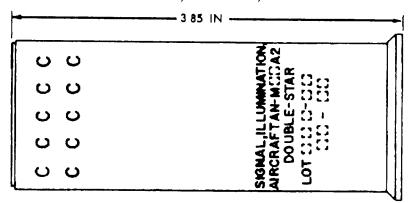
AMC-P 700-3-5 TM 9-1370-203-20&P TM 9-1370-203-34&P **CHAPTER 4**

SIGNALS

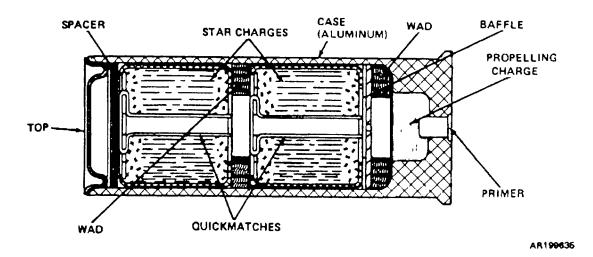
4-1

THIS PAGE INTENTIONALLY LEFT BLANK

SIGNALS, ILLUMINATION, AIRCRAFT: DOUBLE STAR, AN-MV37A2; AN-M38A2; AN-M39A2; AN-M40A2, AN-M41A2 AND AN-M42A2



AR199636



Type Classification:

Std OTCM 36841.

Use:

To signal from air to air, air-to-surface, surface-to-surface, and surface-to-air.

Description:

Double star signals are available in red-red, yellow-yellow, green-green, red-yellow, red-green and green-yellow. The signals have a one-piece aluminum case with an extracting rim, and resemble a large shotgun shell. Two bands of colored C's are marked on the forward end of the case to indicate the colors of the signal stars.

Functioning:

The signals are fired from Pyrotechnic Pistol AN-MS or hand Pyrotechnic Projector M9. In either case, the firing pin strikes the primer igniting the propelling charge. The propelling charge expels the two self-contained star charges from the case, at the same time igniting the quickmatches extending through the center of both star charges. Within 2 seconds after expulsion of the star charges. the quickmatch has ignited the first-fire composition in each of the star charges and in turn, the entire star charges are ignited. Burning time is 7 to 13 seconds, depending upon the composition of the illuminant.

Difference Among Models:

Color, weight and candlepower of stars:

AN-M37A2, Red-Red

AN-M38A2, Yellow-Yellow

AN-M39A2, Green-Green

AN-M40A2, Red-Yellow

AN-M41A2, Red-Green

AN-M42A2, Green-Yellow

Tabulated Data:

NSN's:

Body

| AN-M37A2 | 1370-00-618-2401 |
|---------------------|--------------------|
| AN-M38A2 | 1370-00-618-5786 |
| AN-M39A2 | 1370-00-618-5784 |
| AN-M40A2 | 1370-00-618-2403 |
| AN-M41A2 | 1370-00-618-5788 |
| AN-M42A2 | 1370-00-618-5789 |
| Weight loaded | 0.35-0.43 lb |
| Length | 3.85 in. |
| Diameter | 1.57 in. |
| Method of actuation | AN-M8 pistol or M9 |
| | projector |
| material | Aluminum |
| | |

Pyrotechnic charge:

Color

Type Illuminant compositions Weight Variable with signal

Propelling charge:

Type Black powder
Weight 2.5 grams, max
Primer Percussion M39A1

Performance:

Delay...... 0 sec Burning time 7.13 sec

other colors

Black markings, colored bands

*Packing 80 per box; 10 per pack

*Packing Box:

Weight 57.5 lb

Dimensions 19-3/8 x 11-3/16 x

11-25/32 in.

Cube 1.6 cu ft

*NOTE: See SC 1340/98 IL for complete packing data including NSN's.

Shipping and Storage Data:

Quantity-distance class 2 Storage compatibility

group N

DOT shipping class EXPLOSIVE B

DOT designation SPECIAL FIREWORKS HANDLE CAREFULLY

KEEP FIRE AWAY

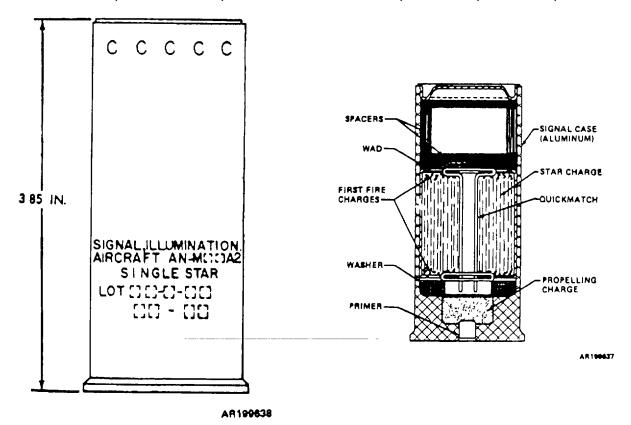
DODAC

| 1370-L225 |
|-----------|
| 1370-L226 |
| 1370-L227 |
| 1370-L228 |
| 1370-L229 |
| 1370-L230 |
| 8847462 |
| |

References:

AMC-P 700-3-5 TM 9-1095-201-15 TM 9-1370-203-20&P TM 9-1370-203-34&P

SIGNALS, ILLUMINATION, AIRCRAFT: SINGLE STAR, AN-M43A2; AN-M44A2; M45A2



Type Classification:

AN-M43 series Std OTCM 36841. AN-M44 series Std OTCM 36841. AN-M45 series Std OTCM 35781.

<u>Use:</u>

To signal from air-to-air, air-to-surface, surface-to-surface, and surface-to-air.

Description:

Single star signals are available in red, yellow, and green. The signals have a one-piece aluminum case with an extracting rim, and resemble a large shotgun shell. A band of colored C's are marked on the forward end of the case to indicate the color of the signal star.

Functioning:

The signals are fired from Pyrotechnic Pistol AN-M8 or hand Pyrotechnic Projector M9. In either case, the firing pin strikes the primer igniting the propelling charge. The propelling charge expels the self-contained star charge from the case, at the same time igniting the

quickmatch which extends through the center of the star charge. Within 2 seconds after expulsion of the star charge, the quickmatch has ignited the first-fire composition at either end of the star charge and, in turn, the entire star charge ignited. Burning time is 7 to 13 seconds, depending upon the composition of the illuminant.

Difference Among Models:

AN-M43A2, Red AN-M44A2, Yellow AN-M45A2, Green

Tabulated Data:

NSN:

| INOIN. | |
|---------------------|-------------------|
| AN-M43A2 | 1370-00-618-5790 |
| AN-M44A2 | 1370-00-618-5791 |
| AN-M45A2 | 1370-00-618-241)2 |
| Weight loaded | 0.26-0.32 lb |
| Length | 3.85 in. |
| Diameter | 1.57 in. |
| Method of actuation | AN-M8 pistol or |
| | M9 projector |
| | |

Body material Aluminum Color Black markings, colored band Pyrotechnic charge: Type Illuminant compositions Weight Variable with sig-Propelling charge: Type Black powder Weight 2.5 grams, max Primer Percussion M39A1 Performance: Delay..... 0 sec Burning time 7-13 sec Candlepowder...... 20,000 green, 25,000 red and yellow *Packing 80 per box; 10 per *Packing Box: Weight 57.5 lb

Dimensions 19.4 x 11.2 x 11.6

Cube 1.6 cu ft

in.

*NOTE: See SC 1340/98 IL for complete packing data including NSN's.

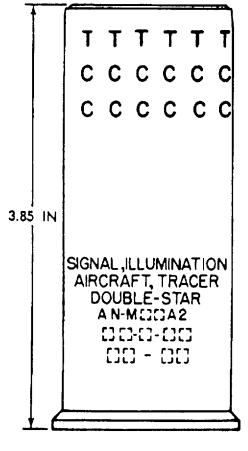
Shipping and Storage Data:

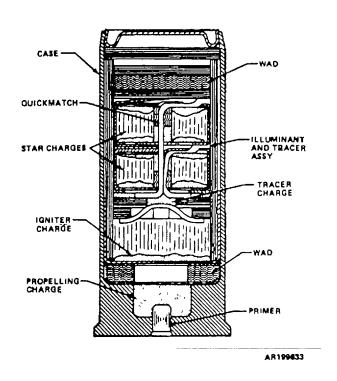
DODAC:

References:

AMC-P 700-3-5 TM 9-1095-201-15 TM 9-1370-203-20&P TM 9-1370-203-34&P

SIGNALS, ILLUMINATION, AIRCRAFT: DOUBLE STAR WITH TRACER AN-M53A2; AN-M54A2; AN-M55A2; AN-M56A2; AN-M57A2 AND AN-M58A2





AR199634

Type Classification:

Std OTCM 36841 (All models). Except AN-M53A2 Obs, MSR 11756003.

Use:

To signal from air-to-air, air-to-surface, surface-to-surface, and surface-to-air.

Description:

Double star signals with tracers are available in red-yellow with yellow tracer, red-red with green tracer, green-red with green tracer, green-green with red tracer, red-red with red tracer, and red-green with red tracer. The signals have a one-piece aluminum case with an extracting ring, and resemble a large shotgun shell. Three bands of colored letters (two bands of C's for the candles and one band of T's for the tracer) are marked on the forward end of the case to indicate the colors of the signal stars and of the tracer. Inside the signal case, the illuminant and tracer assembly is enclosed in an

inner case. This assembly consists of a tracer charge and two star charges interconnected with quickmatch and a relay charge.

Functioning:

The signals are fired from Pyrotechnic Pistol AN-M8 or hand Pyrotechnic Projector N19. In either case, the firing pin strikes the primer igniting the propelling charge. The propelling charge expels the illuminant and tracer assembly from the signal case, at the same time igniting the igniter charge. The igniter charge, in turn, ignites the tracer charge. As the illuminant and tracer assembly approaches the peak of its trajectory, the final burning of the tracer charge ignites a quickmatch to ignite the relay charge. The relay charge serves the double function of expelling the two star charges from the inner case and of lighting the quickmatch which interconnects the two star charges. By the time the two star charges have reached the trajectory peak, the quickmatch has ignited the

first-fire composition in each of the star charges and, in turn, the entire star charges are ignited. Burning time is 2.5 to 4 seconds for the tracer and 3 to 4.5 seconds for each star, depending upon. the compositions of the tracer and of the illuminant.

Difference Among Models:

AN-M53A2, Red-Yellow w/yellow tracer AN-M54A2, Red-Red w/green tracer AN-M55A2, Green-Red w/green tracer AN-M56A2, Green-Green wired tracer AN-M57A2, Red-Red wired tracer AN-M58A2, Red-Green wired tracer

Tabulated Data:

NSN's:

| AN-M53A2 | 1370-00-618-5793 |
|----------|------------------|
| AN-M54A2 | 1370-00-618-5794 |
| AN-M55A2 | 1370-00-618-5774 |
| AN-M56A2 | 1370-00-618-5775 |
| AN-M57A2 | 1370-00-618-5776 |
| AN-M58A2 | 1370-00-618-5777 |

| Weight loaded | 0.32 lb |
|---------------------|-----------------|
| Length | 3.85 in. |
| Diameter | 1.57 in. |
| Method of actuation | AN-M8 pistol or |
| | M9 projector |
| Body material | Aluminum |
| Color | Black markings, |
| | colored bands |

Pyrotechnic charge:

Type Illuminant compositions Weight Variable with signal

Propelling charge:

| Type | Black powder |
|--------------|------------------|
| Weight | 2.5 grams, max |
| Primer | Percussion M39A1 |
| Performance: | |

Delay..... 0 sec

| _ | | | | |
|--------------|--------|-------|------|----|
| ĸı | ırn | ına | tin | ഫ |
| \mathbf{D} | 41 I I | II IU | LIII | 10 |

| Tracer | 2.5-4 sec |
|--------|---------------|
| Candle | 3-4.5 sec |

Candlepower:

Tracer 25,000 green, 30,000 all other colors Candle 30,000 red, 25,000

yellow, 20,000 green

*Packing 80 per box, 10 per pack

Packing Box:

Weight 57.5 lb

Dimensions 19.4 x 11.2 x 11.9 in.

Cube 1.6 cu ft

*NOTE: See SC 1340/98 IL for complete packing data including NSN's.

Shipping and Storage Data:

| Quantity-distance class | 2 |
|-------------------------|---|
| Storage compatibility | |
| aroup | Ν |

DOT shipping EXPLOSIVE B

DOT designation SPECIAL **FIREWORKS** HANDLE **CAREFULLY**

KEEP FIRE AWAY

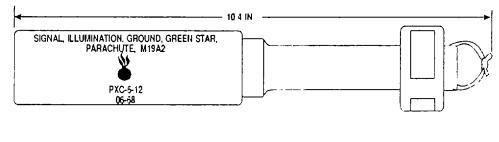
DODAC:

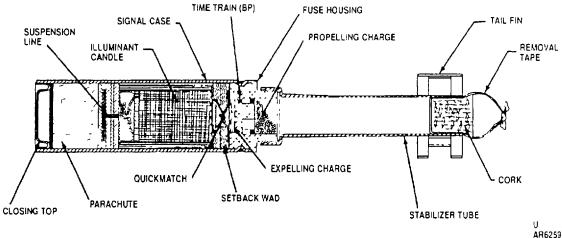
| AN-M53A2 | 1370-L234 |
|----------------|-----------|
| AN-M54A2 | 1370-L235 |
| AN-M55A2 | 1370-L236 |
| AN-M56A2 | 1370-L237 |
| AN-M57A2 | 1370-L238 |
| AN-M58A2 | 1370-L239 |
| Drawing number | 8847441 |

References:

AMC-P 700-3-5 TM 9-1095-201-15 TM 9-1370-203-20&P TM 9-1370-203-34&P

SIGNAL, ILLUMINATION, GROUND: GREEN STAR, PARACHUTE M19A2 AND M19A2B2





Type Classification:

Obs MSR 11756003.

Use:

For signaling during night operations.

Description:

The signal consists of a single green star illuminant candle with parachute and expelling charge in a cylindrical aluminum case. An aluminum fuse housing is crimped to the base of the cylinder. The fuse housing contains a smokleless powder propelling charge with a retaining disk, and a circular time train groove filled with black powder. A felt setback wad containing a quickmatch separates the fuse housing and the

illuminant candle. The quickmatch connects the expelling charge with a first fire charge at the base of the illuminant candle. A stabilizer tube with a circular tail fin is threaded to the fuse housing. The hollow tube is closed prior to firing with a cork plug and removal tape.

Functioning:

Flash from the M64 grenade cartridge passes through the stabilizer to ignite the propelling charge, and the burning propellant ignites the black powder 5.5 seconds delay train. Near the top of the trajectory, the time train ignites the expelling charge and the quickmatch is ignited. The expelling charge blows the illuminant candle and parachute assembly out through the top of the container. The illuminant is ignited by the quickmatch

and the parachute opens to lower the candle slowly. The signal produces a minimum of 5000 candle-power for 20 to 30 seconds.

Tabulated Data:

| NSN | 1370-00-965-0864 1.02 lb 10.4 in. 1.88 in. Rifle Grenade Launcher M76 in M14 Rifle |
|---------------------|--|
| Body material | Aluminum |
| Color | Black markings and green top |
| Pyrotechnic charge: | 3 |
| Type Weight | Green composition 2.5 oz |
| Propelling charge: | |
| Type | M9 |
| Weight | 1.69 grams |
| Expelling charge: | Plack powder |
| Type Weight | Black powder 1.03 grams |
| Primer | Percussion |
| Performance: | 1 0100001011 |
| Delay | 5.5 sec |
| Burning time | 20 to 30 sec |
| Candlepower | 5000 |

| *Packing* *Packing Box: | 30 per box, 2 per pack |
|-------------------------|------------------------|
| Weight | 62.0 lb |
| Dimensions | |
| Cube | 1.8 cu ft |
| | |

*NOTE: See SC 1340/98 IL for complete packing data including NSN's.

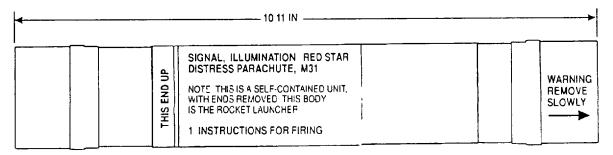
Shipping and Storage Data:

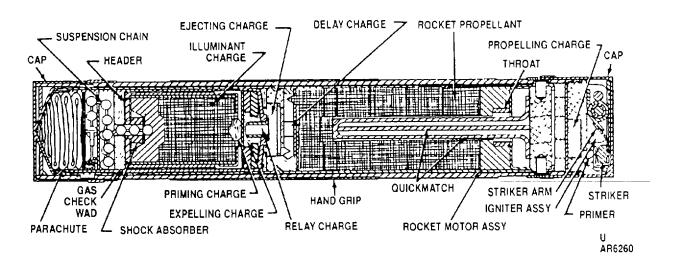
| Quantity-distance class | 2 |
|-------------------------|-------------------|
| Storage compatibility | |
| group | N |
| DOT shipping class | EXPLOSIVE B |
| DOT designation | SPECIAL FIREWORKS |
| - | HANDLE WITH CARE |
| | KEEP FIRE AWAY |
| DODAC | 1370-L310 |
| Drawing number | 9207849 |
| | |

References:

AMC-P 700-3-5 TM 9-1370-203-20&P TM 9-1370-203-34&P

SIGNAL, ILLUMINATION, GROUND: RED STAR, PARACHUTE, M131





Type Classification:

Std OTCM 36841.

Use:

Primarily for distress signaling. A distinctive red light is produced above overcast and ground fog or haze such as is commonly encountered in arctic regions, thereby enabling ground personnel who are obscured by such conditions to signal to personnel in aircraft.

Description:

The signal is a hand-held device containing a single red star illuminant candle, a parachute to suspend the candle, and a small rocket propulsion motor. The outer

case constitutes the launcher tube. A rough hand grip is provided on the exterior and there are two internal helical rotation grooves which impart spin to the signal as it leaves the launcher. A metal closing cover is at each end. The igniter assembly in the base includes a pull ring with a lanyard, safety latch, spring-actuated striker arm, primer, and propelling charge. The motor assembly includes a quickmatch extending through the solid rocket propellant within the tube, a fire clay throat, and exhaust housing. Located ahead of the propellant in the motor assembly is a transition charge, delay assembly, and ejecting charge. A relay assembly, expelling charge, and a primary charge are incorporated in the illuminant assembly. The parachute with suspension chain and a shock absorber are packed on top of the illuminant assembly which is protected by a fire clay header and gas check wad.

Functioning:

When the ring is pulled, the firing pin strikes the primer to ignite the propelling charge. A wad protects the forward components from the force of setback. The propelling charge ignites the motor quickmatch to ignite the rocket propellant. The rocket carries the signal too an altitude of approximately 1500 feet and upon burnout ignites the delay assembly. The ejecting charge then functions to separate the illuminant assembly (illuminant and parachute assembly) from the motor assembly. At the same time, the ignition train continues through the relay assembly to the expelling charge. The expelling charge expels the illuminant and parachute assembly out the top of the case and ignites the illuminant. The parachute opens to slowly lower the burning illuminant which provides a red star signal visible at distances up to 35 miles.

Tabulated Data:

NIONI

| NSN | 1370-00-096-3136 |
|---------------------|---------------------|
| Weight loaded | 1.21 lb |
| Length | 10.11 in. |
| Diameter | 1.68 in. |
| Method of actuation | Manual |
| Body material | Aluminum tube |
| Color | White label w/black |
| | markings |
| Pyrotechnic charge: | • |
| Type | Red composition |
| Weight | 1.62 oz |
| Rocket charge: | |
| Туре | Black powder |
| Weight | 100 grams |
| Expelling charge: | - |
| Type | Black powder |
| Weight | 2.25 grams |
| Relay charge: | - |
| Туре | Black powder |
| Weight | .203 grams |
| | |

| Ejecting charge: | |
|--------------------------|---------------------------|
| Type | Black powder |
| Weight | .75 grams |
| Propelling charge: | - |
| Type | Black powder |
| Weight | 1.25 grams |
| Primer | Percussion M42 |
| Performance: | |
| Delay | 5 sec |
| Burning time | 30 sec |
| Candlepower | 10,000 |
| *Packing | 25 per box |
| *Packing Box: | |
| Weight | 50 lb |
| Dimensions | 13-1/8 x 11-9/16 x |
| | 12-31/32 in. |
| Cube | 1.2 cu ft |
| *NOTE: See SC 1340/98 IL | for complete packing data |
| including NSN's. | |

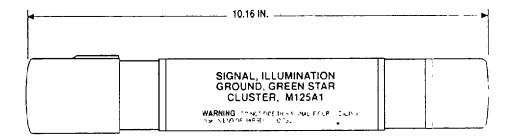
Shipping and Storage Data:

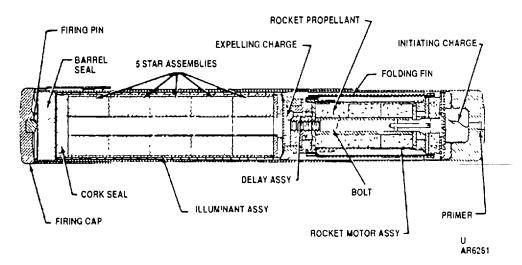
| Quantity-distance class Storage compatibility | 2 |
|--|------------------|
| group | N |
| DOT shipping class | |
| DOT designation | |
| 3 | HANDLE WITH CARE |
| | KEEP FIRE AWAY |
| DODAC | 1370-L277 |
| Drawing number | 8838071 |

References:

AMC-P 700-3-5 TM 9-1370-203-20&P TM 9-1370-203-34&P

SIGNALS, ILLUMINATION, GROUND: CLUSTERS, GREEN STAR, M125A1; RED STAR, M158; WHITE STAR, M159





Type Classification:

M125A1 Std OTCM38047. M158 Std OTCMM37833. M159 Std OTCM137833.

Use:

For daytime or nighttime signaling.

Description:

Star cluster signals consist of five-star illuminant assemblies and a rocket motor propulsion assembly contained in a hand-held aluminum launching tube. The base of the launching tube contains a primer and an initiating charge. As shipped, the firing pin cap is assembled to the forward end and must be reversed for firing. Stabilizing fins on the tail assembly of rocket are folded parallel to the axis of the signal. A bolt, which also transfers the initiating charge flash to the propellant

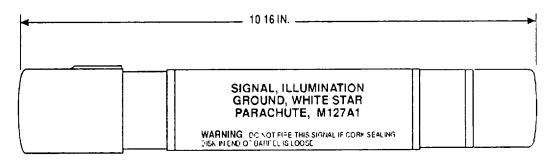
extends into the center of the solid propellant which fills the propulsion assembly, The illuminant assembly is mounted on top of the propulsion assembly with a delay assembly and an expelling charge between. A label specifying firing procedures is secured to the body of the signal.

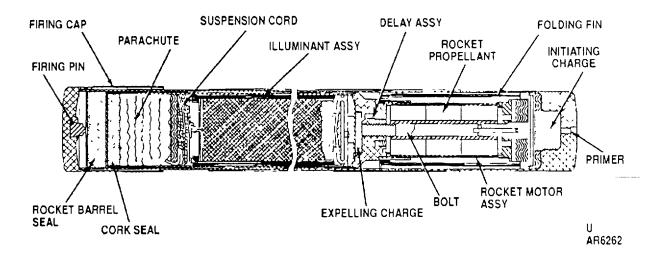
Functioning:

When the firing cap is placed on the initiator end in preparation for firing the signal, the firing pin is aligned with the primer. Striking the primer with the firing pin fires the initiating charge to ignite the rocket propellant. As the rocket emerges from the launching tube, the fins extend for flight stability. Before rocket motor burnout at 200 feet, the black powder expelling charge is ignited performing the two-fold function of expelling and igniting the 5-star illuminant assemblies. Burning time is 6 to 10 seconds with burnout occurring at 25 250 to 300 feet above the ground.

| Difference Among Models | : | *Packing Box: | 55 lb |
|----------------------------------|--|---|----------------------------|
| Colors of signals: | | Weight Dimensions | 15 x 13-7/16 x 13-9/32 in. |
| M125A1 | Green | Cube | 1.5 cu ft |
| M158 | | *Packing | 1 per inner plastic pack |
| M159 | White | | (PA142), 24 per metal |
| Tabulated Data: | | | container (M548) |
| Tabulated Data: | | NSN's: | |
| Weight loaded | 1.3 lb | M125A1 | 1370-00-341-6283 |
| Length | | M158 | 1370-00-343-1966 |
| Diameter | | M159 | 1370-00-345-3000 |
| Method of actuation | | *Packing Container: | |
| | launching mechanism | Weight | |
| Body material | | Dimensions | x 8-19/64 in. |
| Color | | Cube | |
| | markings. Each signal has a cork seal the color of the | Packing Drawing | |
| | signal | r doking Drawing | 1200000 |
| | oignai | *NOTE: See SC 1340/98 IL | for complete packing data |
| Pyrotechnic charge: | | including NSN's. | |
| | Illuminant composition | | |
| Weight: | a = a (= 4 | Shipping and Storage Data | <u>1</u> : |
| M125A1 | | Quantity distance alone | 4.2 |
| M158 M159 | | Quantity-distance class Storage compatibility | 1.3 |
| W159 | 3.75 02 (107 grains) | group | G |
| Initiating charge: | | DOT shipping class | |
| Type | Black powder | DOT designation | SPECIAL FIREWORKS |
| Weight | | · · | HANDLE CAREFULLY |
| - | - | | KEEP FIRE AWAY |
| Propellant charge: | 5. | DOD 4.0 | |
| Type | | DODAC: M125A1 | 1370-L314 |
| | (91% black powder, 9% calcium carbonate) | M158 | 1370-L314 1370-L306 |
| Weight | 39.0 grams | | 1370-L307 |
| vvoignt | 55.6 grams | Drawing number: | .0.0 200. |
| Expelling charge: | | M125A1 | 8797920 |
| Type | Black powder | M158 | 8797320-1 |
| Weight | | M159 | 8797320-2 |
| Primer | Percussion No. 68 | | |
| Performance: | _ | References: | |
| Delay | | AMC D 700 2 F | |
| Burning time Candlepowder (min): | 6-10 Sec | AMC-P 700-3-5 TM 9-1370-203-20&P | |
| M125A1 | 9,000 | TM 9-1370-203-20&P | |
| M158 | 30,000 | TM 9-1370-206-10 | |
| M159 | | | |
| *Packing | | | |
| NSN's: | • | | |
| M125A1 | 1370-00-629-2335 | | |
| M158 | 1370-00-756-2591 | | |
| M159 | 1370-00-756-2588 | | |

SIGNALS, ILLUMINATION. GROUND: PARACHUTES, RED STAR. M126A1 WHITE STAR M127A1; AND GREEN STAR M195





Type Classification:

M126A1 Std AMCTC 8237. 127A1 Std AMCTC 8237. M195 Std AMCAMCTC 8600.

Use:

For daytime and nighttime signaling, and nighttime illumination in the case of the M127A1.

Description:

These signals consist of a parachute-suspended illuminant assembly and a rocket motor propulsion

assembly contained in a handheld aluminum launching tube. The base of the launching tube contains a primer and initiating charge. As shipped, the firing pin cap is assembled to the forward end and must be reversed for firing. Stabilizing fins on the rocket are folded parallel to the axis of the signal. A bolt, which transfers the initiating charge flash to the propellant, extends into the center of the solid propellant filling the propulsion assembly. The parachute illuminant assembly is mounted on top od the propulsion assembly with a delay assembly and an expelling charge between them. The parachute with suspension cords is packed on top of the illuminant, and the tube end is sealed with a cork disk (Rocket barrel seal). A label specifying firing procedure is secured to the body of the signal.

Functioning:

When the firing cap is placed on the initiator end in preparation for firing the signal, the firing pin is aligned with the primer. Striking the primer with the firing pin fires the initiating charge to ignite the rocket propellant. As the rocket emerges from the launching tube, the fins extend for flight stability. Before rocket motor burnout at 200 feet, a delay charge ignites and burns for about 5 to 6 seconds, allowing the signal to reach an altitude of 700 to 750 feet. The expelling charge is ignited at delay burnout performing the two-fold function of expelling the illuminant/parachute assembly and igniting the first-fire composition of the illuminant assembly. Burning time is 30 seconds for M127A1 and 60 seconds for the M126A1 and M195.

Difference Among Models:

| Colors of signals: | |
|--------------------|-------|
| M126Å1 | Red |
| M127A1 | White |
| M195 | Green |

Performance:

Burning time:

| Tabulated Data: | |
|---------------------|--|
| Weight loaded | 1.2 lb for all but M195 which is 1.3 lb |
| Length | 10.16 in. |
| Diameter | 1.67 in. |
| Method of actuation | Hand-held rocket launching mechanism |
| Body material | Aluminum |
| Color | White label w/black markings. Each signal has |
| | a rocket barrel seal the color of the signal. |
| Pyrotechnic charge: | ocior or and orginali |
| Type | Illuminant composition |
| Weight: | marmant composition |
| M126A1 | 3.0 oz (80 grams) |
| M127A1 | 3.0 oz (80 grams) |
| M195 | 3.2 oz (90 grams) |
| | 3.2 02 (90 grains) |
| Initiating charge: | Plack powder |
| Type | Black powder |
| Weight | 0.725 grams |
| Propelling charge: | Die als manufact agence sition |
| Type | Black powder composition (91% black powder, 9% |
| | calcium carbonate) |
| Weight | 39.0 grams |
| Expelling charge: | |
| Туре | Black powder |
| Weight | 0.75 grams |

Primer Percussion No. 68

M126A1 50 sec minimum

Delay..... 5 sec

| M195 | 50 sec minimum |
|--|--|
| Candlepowder (min): | 10,000 125,000 5,000 36 per box 1370-00-629-2336 |
| M127A1 M195 | 1370-00-753-1859 1370-00-182-3408 |
| *Packing Box: Weight Dimensions Cube *Packing | 55 lb 15 x 13-7/16 x 13-9/32 in. 1.5 cu ft 1 per inner plastic pack (PA142) 24 per metal container (M548) |
| NSN's: | 1370-01-343-1965 1370-01-341-5159 1370-01-342-6872 |
| Weight Dimensions | 53 lb 18-19/32 x 14-19/32 x 8-19/64 in. |
| Cube Packing Drawing | 1.3 cu ft 12900009 |
| *NOTE: See SC 1340/98 IL including NSN's. | for complete packing data |
| Shipping and Storage Data | : |
| Quantity-distance class Storage compatibility | 1.3 |
| group | G EXPLOSIVE B SPECIAL FIREWORKS HANDLE CAREFULLY KEEP FIRE AWAY |
| DODAC: | |
| M126A1 M127A1 M195 Drawing number: | 1370-L311 1370-L312 1370-L305 |
| M126A1 | 8797968 |

M127A1 25 sec minimum

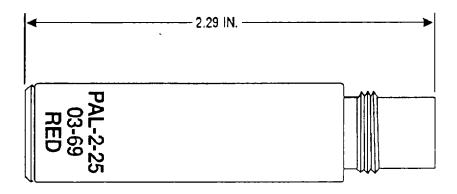
References:

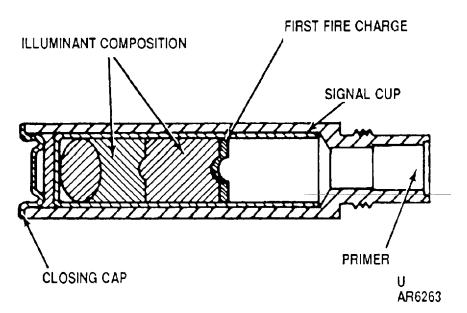
AMC-P 700-3-5 TM 9-1370-203-20&P TM 9-1370-203-34&P TM 9-1370-206-10 SC 1340/98-IL

M127A1 8797968 M195...... 9255112

4-16

SIGNALS, ILLUMINATION, GROUND: RED, M187; WHITE, M188 GREEN, M189; AMBER, M190





Type Classification:

CON (all models) MSR 11756003.

Use:

For surface-to-air or air-to-surface signaling and are used in personnel Signal Kits M185 and M1836.

Description:

The signal bodies are made of aluminum and anodized to match the color of the candle, except for the white signal which has an aluminum colored body. The lower portion of the case has a smaller diameter and external threads, allowing assembly to the open end of the projector. A percussion primer is fitted in the base.

The top of the signal is sealed by a steel cap. A ribbed plastic screw-on cap protects the primer end of the signal.

Functioning:

When the primer is struck by the firing pin of the handheld projector, it ignites the first-fire charge and also ejects the burning flare. The signal provides a minimum light intensity of 3200 candlepower for 5 seconds an attains an altitude of 360 feet.

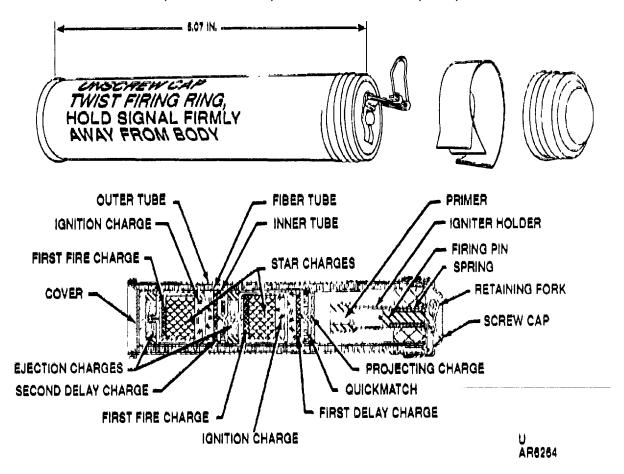
Difference Among Models:

Color of illuminant and case.

| Tabulated Data: *Packing Box: | |
|--|---------------|
| Weight | 1/16 x 10- |
| M187 | |
| M188 | |
| M189 | |
| M190 | acking data |
| Weight loaded | aoining diana |
| Troight loaded minimum Tolo grame | |
| | |
| | |
| Method of actuationHand-held projector Body material Aluminum Quantity-distance class 1.3 | |
| | |
| Color | |
| aluminum; M189 anodized group | |
| | DE\//050 |
| DOT designation TIAND SIGNAL | |
| T 1440 | AREFULLY |
| THE TWO | VAY |
| composition DODAC: Type M188 White illuminant M187 1370-L278 | |
| acres acities | |
| Type M190 Green illuminant | |
| composition WIT09 1370-L200 | |
| Type M190 — Amber illuminant — W190 1370-L281 | |
| composition Drawing numbers: | |
| Weight 4 grams M187 9230101-1 | |
| Prime Alcan 220 percussion M188 9230101-3 | |
| Performance: M189 9230101-2 | |
| Delay 0 sec M190 9230101-4 | |
| Burning time 5 sec | |
| Candlepower | |
| Candleseconds 1600 approx | |
| *Packing | |
| items per pack TM 9-1370-203-20&P | |
| TM 9-1370-203-34&P | |

TM 9-1370-206-10

SIGNAL, ILLUMINATION, MARINE: TWO-STAR, RED, AN-M75



Type Classification:

Obs MSR 11756003.

Use:

As hand-held distress signal used by aircrew personnel forced down over water. The signal may be seen up to 3 miles on a clear day or 15 miles on a clear night.

Description:

The signal consists of an inner and an outer aluminum tube separated by a fiber tube. The outer tube is sealed at one end and closed at the other with a screw type cup and a tape strip. The inner tube contains the

igniter holder assembly, a propelling charge, and two star charges. The igniter holder assembly consists of a spring actuated firing pin, a firing ring and retaining fork, a first-fire charge, and an ejection charge. These charges are fired in the proper sequence by lengths of a quickmatch. Firing instructions are printed on the outside of each signal.

Functioning:

Removing the retainer fork by pulling or twisting forcefully on the firing ring allows the spring loaded firing pin to fire the percussion primer. The flash from the primer ignites the igniter holder projecting charge, and also ignites the quickmatch leading the first delay charge. The igniter holder assembly is projected from the tube by the ignition of the projecting

charge. The first delay charge ignites the ignition charge and it, in turn, ignites the quickmatch leading to the first ejection charge and the first-fire charge of the first star charge. The first star charge is ejected and the first-fire charge ignites the first star charge at the height of the trajectory. The ejection charge also ignites the second delay charge, and the sequence just described is repeated: delay charge, ignition charge, quickmatch, second ejection charge, and first-fire charge. The time from actuation of the firing ring to full function of the first star is 2 to 4 seconds, and for the second 4. to 8 seconds. Burning time for the star charges is 4 to 6 seconds each.

Tabulated Data:

| NSN | 1370-00-028-6013 0.34 lb 5.07 in. 1.20 in. Manual Aluminum Red w/black markings |
|---------------------|---|
| Pyrotechnic charge: | |
| Type | Red-Red composition |
| Weight | 0.42 oz |
| Expelling charge: | |
| Type | Black powder |
| Weight | 0.80 grams |
| Primer | Percussion M27 |
| Performance: | |
| Delay | 2 to 4 sec for first star 4 to 8 sec for second star |

| Burning time Candlepower *Packing | 8,000 (each star) |
|-----------------------------------|---------------------------|
| *Packing Box: | |
| Weight | 60.3 lb |
| Dimensions | 22-3/16 x 9-1/4 x 14-5/32 |
| | in. |
| Cube | 1.7 cu ft |

^{*}NOTE: See SC 1340/98 IL for complete packing data including NSN's.

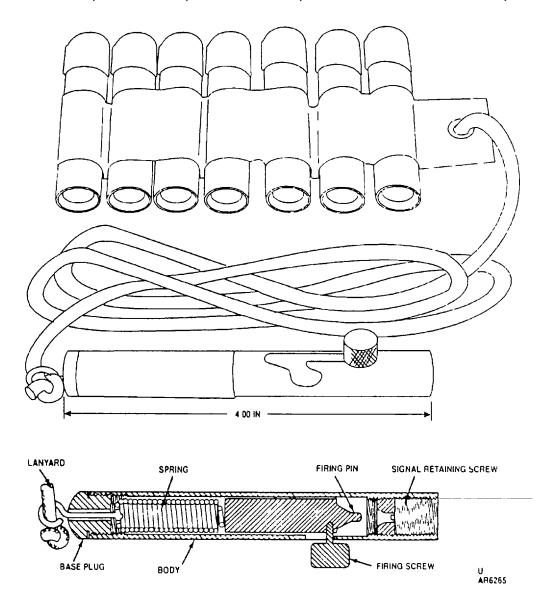
Shipping and Storage Data:

| Quantity-distance class Storage compatibility | 2 |
|---|------------------|
| group | N |
| DOT shipping class | |
| DOT designation | |
| | HANDLE CAREFULLY |
| | KEEP FIRE AWAY |
| DODAC | |
| Drawing number | 78-0-82 |

References:

AMC-P 700-3-5 TM 9-1370-203-20&P TM 9-1370-203-34&P TM 9-1370-206-10

SIGNAL KITS, PERSONNEL, DISTRESS: RED, M185 AND VARIOUS COLORS, M186



Type Classification:

Std AMCTC 7544.

Use:

As a distress signaling device by downed airmen or others.

Description:

Each of these kits consists of one hand-held projector, seven ground illumination signals, and an instruction sheet in a moisture vapor-proof barrier hag. Kit

M185 is supplied with seven red ground Illumination Signals M187; Kit M186 is equipped with three red ground Illumination Signals M187, two green ground Illumination Signals M188, and two white ground Illumination Signals M189. The signals are held in a pressure sensitive tape bandoleer connected to the projector by a 36-inch lanyard. The projector body has internal threads at each end. An aluminum plug cap with a stainless steel eyebolt is threaded and staked to one end. The plug cap and lower portion of the projector body are knurled. A combination safety and firing slot is cut into the upper portion of the body. A stainless steel, spring-loaded firing pin is assembled inside the projector body. A stainless steel, knurled trigger screw is affixed to the firing pin.

Functioning:

The projector is first cocked by drawing back the trigger screw of the firing pin into the safety slot. Then the projectile is threaded onto the selected signal, after removing the plastic signal cap, without removing the signal from the bandoleer. Firing is accomplished by raising the projector overhead and releasing the firing pin screw from the safety slot with the thumb. The firing pin strikes a primer in the signal. The primer ignites the first fire charge and ejects the burning flare.

Difference Between Kits:

Color of signals in kit.

Tabulated Data:

| N | S | N | : |
|---|---|---|---|
| | | | |

Weight loaded 0.39 lb

Length:

 Projector
 4 in.

 Lanyard
 36 in.

 Signal
 2.29 in.

Diameter:

Method of actuation From projector Body material Aluminum

Color Black projector; anodized color coding on signals

Pyrotechnic charge:

Type Illuminant composition

Weight 4 grams

Primer Alcan 220 percussion

Performance of charge:

Burning time 5 sec Candlepower 3200

*Packing 240 per box; 60 per inner

pack

*Packing Box:

Weight 135 lb

in.

Cube 5.7 cu ft

*NOTE: See SC 1340/98 IL for complete packing data including NSN's.

Shipping and Storage Data:

Quantity-distance class 1.4

Storage compatibility

group G

DOT sipping class EXPLOSIVE C

DOT designation HAND SIGNAL DEVICES HANDLE CAREFULLY

KEEP FIRE AWAY

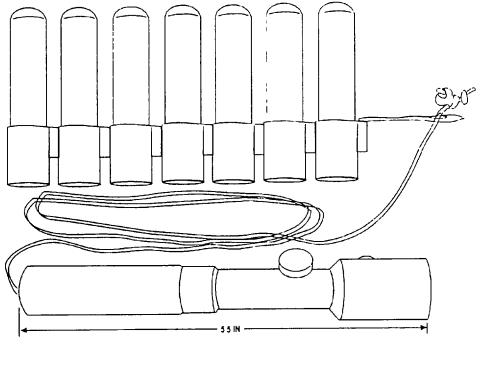
DODAC:

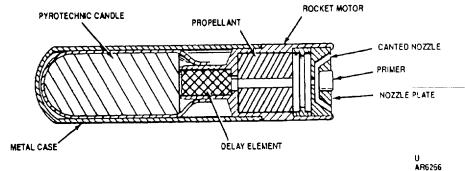
Kit:

References:

AMC-P 700-3-5 TM 9-1370-203-20&P TM 9-1370-203-34&P TM 9-1370-206-10

SIGNAL KIT, PERSONNEL DISTRESS: FOLIAGE PENETRATING, RED, M260





Type Classification:

This Signal Kit is a component of the survival kit vest type SRU-21/P (AMCTC 8808 STD A).

Use:

As a distress signaling device by downed airmen or others exposed to emergency escape and evasion situations.

Description:

The kit comes equipped with a hand fired projector and a bandoleer assembly which contains a plastic molded bandoleer holding seven red signals. The signals consist of small solid propellant rocket motors actuated by it percussion primer, a delay element, and a pyrotechnic candle in a metal case. 'The surface of the case is dyed red to match the color of the candle. The projector is black anodized aluminum, has a signal gripping device and a firing mechanism which consists of a free traveling firing pin with

a smooth actuation knob and spring. The projector is connected to the bandoleer by a 30-inch lanyard.

Functioning:

The nozzle end of the signal is inserted into the projector firmly until signal bottoms out. Firing is then accomplished by raising the signal overhead, aiming the desired direction, pulling the trigger knob to the rear of slot with thumb, and releasing quickly. The firing pin strikes a primer in the signal which ignites the propellant. Exhaust gases are expelled through the nozzle holes and propel the flare out of the projector in a spin stabilized flight. After traveling about 600 feet, the payload ignites causing separation from the rocket motor. Burning time is approximately 10 seconds and provides a 10,000 candlepower illumination visible for 15 to 20 miles.

Tabulated Data:

| NSN | 1370-00-490-7362 |
|---------------------|------------------|
| Weight loaded | 3.2 oz |
| Length: | |
| Projector | 5.5 in. |
| Lanyard | 30 in. |
| Signal | 2 in. |
| Diameter: | |
| Projector | 0.8 in. |
| Signal | 0.5 in. |
| Method of actuation | From a projector |
| Body material | Aluminum |

| Color | Black anodized pro- jector |
|------------------------|-------------------------------|
| Pyrotechnic charge: | |
| Type | Illuminant composition |
| Weight | 0.5 oz |
| Performance of charge: | |
| Burning time | 10 sec |
| Candlepower | 10,000 |
| Packing | 100 signal kits/box |
| Packing Box: | |
| Weight | 100 signal kits -90 lb |
| Dimensions | 32-3/4 x 19-3/8 x 11 in. |
| Cube | 8 cu ft |

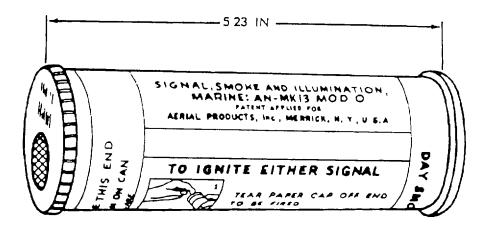
Shipping and Storage Data:

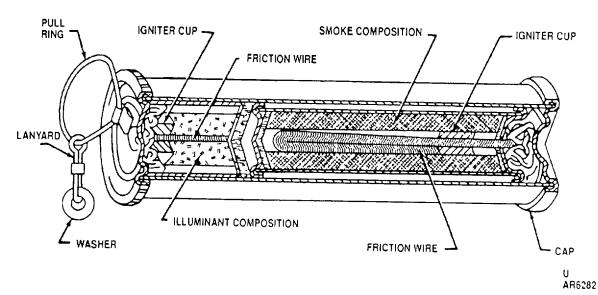
| Quantity-distance class | 1.3 | |
|-------------------------|-----------|------------------|
| Storage compatibility | | |
| group | G | |
| DOT shipping class | CLASS C | |
| DOT designation | COMMON | FIREWORKS |
| - | HANDLE | CAREFULLY |
| | KEEP FIRE | AWAY |
| DODAC: | | |
| Kit, A/P 258-5A | 1370-L119 | |

References:

TM 9-1370-203-20&P TM 9-1370-203-34&P TM 9-1370-206-10

SIGNAL, SMOKE AND ILLUMINATION, MARINE: AN-MK 13 MOD O





Type Classification:

Navy Item not classified in Army System.

Use:

For day or night use by aircraft crewmen downed at sea.

Description:

The signal is a metal cylinder filled with illuminant composition in one end and smoke composition in the other. Each end is fitted with a plastic protective cap covering a pull ring and lanyard. The cap on the flare end has three molded protrusions or beads on the face for night identification. The smoke end cap is smooth. The lanyard on the flare end pull ring has a washer tied

to the end for further identification in the darkness. Each pill ring is connected to a friction wire extending through the internal igniter cup containing ignition composition. A label around each end and provides precise instructions for use.

Functioning:

When the ring on either end is pulled, the friction wire sparks the ignition compound in the igniter cap to initiate combustion of either the illuminant or the smoke composition. The smoke composition produces smoke for 18 seconds for daytime use and the nighttime illuminant candle will burn with a red flame for 18 to 20 seconds with a minimum of 3000 candle-power. Use of either end does not impair the future usefulness of the other.

Tabulated Data:

NSN 1370-00-309-5028 Weight loaded 0.40 lb Length 5.37 in. Diameter 1.63 in. Method of actuation Manual Body material Steel Color Gray w/black markings on decal Pyrotechnic charge: Smoke and illuminant Type Weight: Flare comp 1 oz Smoke comp 2 oz Primer Friction Performance: Delay..... 0 sec Burning time Light 18-20 sec; smoke 18 sec Candlepower 3,000 (min) *Packing 108 per box; 12 per inner pack *Packing Box:

Weight 80 lb

| Dimensions | 28 x 8-5/8 x 22-9/16 in. |
|------------|--------------------------|
| Cube | 3.2 cu ft |

*NOTE: See SC 1340/98 IL for complete packing data including NSN's.

Shipping and Storage Data:

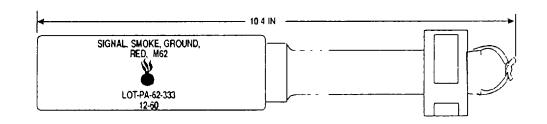
| 2 |
|-------------------|
| |
| N |
| EXPLOSIVE B |
| SPECIAL FIREWORKS |
| HANDLE CAREFULLY |
| KEEP FIRE AWAY |
| 1370-L275 |
| |

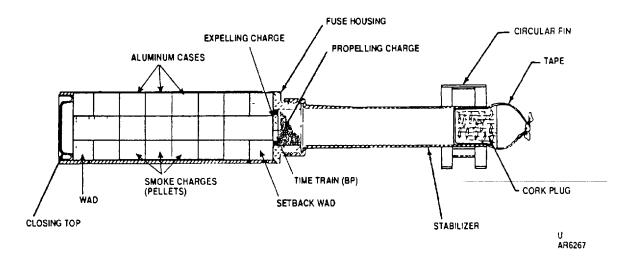
Drawing number 712793

References:

AMC-P 700-3-5 TM 9-1370-203-20&P TM 9-1370-203-34&P TM 9-1370-206-10

SIGNALS, SMOKE, GROUND: RED, M62; YELLOW, M64; GREEN, M65; VIOLET, M66





Type Classification:

M62 Obs MSR 11756003. M64 Obs MSR 11756003. M65 Obs MSR 11756003. M66 LSD OTCM 36841.

Use:

For signaling during the daylight.

Description:

Each signal consists of an expelling charge and six smoke charges. The signal case, closed at the nose end with a steel closing top, is a drawn aluminum body secured at the base to an aluminum fuse housing. The fuse housing has a circular time train groove filled with black powder and a smokeless powder propelling

charge. A retaining disk holds the charge in place. A stabilizer, consisting of a hollow steel tube with a circular tail fin, is threaded to the fuse housing. The open end is closed, prior to firing, by a cork plug with a removal tape.

Functioning:

Flash from the M64 grenade launcher cartridge passes through the stabilizer to ignite the propelling charge, and the burning propellant ignites the 5.5 second delay train. Near the top of the trajectory, the time train initiates the expelling charge. The expelling charge ejects and ignites the smoke charges out through the top of the case. As the charges descend tumbling from the trajectory height of approximately 600 feet, colored smoke streamers are emitted. The streamers will persist for about 20 seconds in a 5 MPH wind and may be seen up to 3 miles in clear weather.

Difference Among Models: Burning time (smoke) . 4-8 sec *Packing 30 items per box *Packing Box: Color of smoke: Weight 55 lb M62 Red Dimensions 18-1/4 x 12-1/2 x 13-21/32 M64 Yellow in M65 Green Cube 1.8 cu ft M66 Violet *NOTE: See SC 1340/98 IL for complete packing data **Tabulated Data:** including NSN's. NSN's: **Shipping and Storage Data:** M62 1370-00-028-5999 M64 1370-00-028-6000 Quantity-distance class 2 M65 1370-00-028-6001 Storage compatibility M66 1370-00-028-6002 group Weight loaded 0.89 DOT shipping class **EXPLOSIVE B** Length 10.40 in. DOT designation SPECIAL **FIREWORKS** Diameter 1.88 in. **HANDLE** CAREFULLY Method of actuation Fired from M76 grenade KEEP FIRE AWAY launcher DODAC: Body material Aluminum M62 1370-L320 Band with color of smoke, Color M64 1370-L322 markings in black M65 1370-L318 Pyrotechnic charge: M66...... 1370-L321 Type-M62 Red composition Drawing number 78-0-106 Type-M64 Yellow composition References: Type-M65 Green composition Type-M66 Violet composition AMC-P 700-3-5 Weight 4.26 oz

Propelling charge:

Performance:

Type Smokeless powder

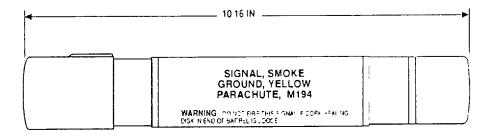
Weight 1.11 grams

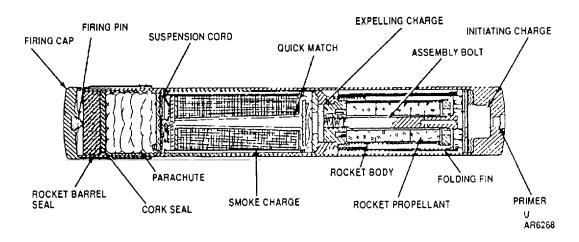
Delay...... 5.5 sec

TM 9-1370-203-20&P

TM 9-1370-203-34&P TM 9-1370-206-10

SIGNALS, SMOKE, GROUND: PARACHUTE, GREEN, M128A1; RED, M129A1; YELLOW, M194





Type Classification:

M128A1 Std OTCM. M129A1 Std OTCM. M194 Std AMCTC.

Use:

For day or night signaling.

Description:

Parachute smoke signals consist of a parachutesuspended smoke composition element and a rocket motor propulsion assembly enclosed in a hand-held aluminum launching tube. The base of the tube contains a primer and an initiating charge. As shipped, the firing pin cap is assembled to the forward end and must he reversed for firing. Stabilizing fins on the rocket are folded parallel to the axis of the signal. An assembly bolt which also transfers the initiating charge flash to the propellant extends into the center of the solid propellant filling the propulsion assembly. The parachute with suspension cord is packed on top of the smoke charge, and the tube end is sealed with a rocket barrel seal. A label specifying the firing procedure is affixed to the body of the signal.

Functioning:

When the firing cap is placed on the initiator end in preparation for firing the signal, the firing pin is aligned with the primer. Striking the primer with the firing pin fires the initiating charge to ignite the rocket propellant. As the rocket emerges from the launching tube, the fins extend for flight stability. Before rocket motor burnout at 200 feet, a delay charge ignites and burns for about 5 to 6 seconds, allowing the signal to reach an altitude of 700 to 750 feet. The expelling charge is ignited at delay burnout performing the two-fold function of expelling the smoke charge and

parachute and at the same time, igniting the smoke composition. The parachute deploys to lower the smoke element slowly. The signal will produce smoke for 6 to 18 seconds leaving a high visible smoke cloud before burnout at 500 to 600 feet.

<u>Difference Among Models:</u>

The principal difference is the color of smoke.

Tabulated Data:

| Weight loaded: | |
|---------------------------|--|
| M128A1 and M129A1. | 1.3 lb |
| M194 | 1.2 lb |
| Length | 10.16 in. |
| Diameter | 1.67 in. |
| Method of actuation | Hand-held rocket launcher |
| Body material | Aluminum |
| Color | White label w/black |
| | markings. Each signal has a rocket barrel seal the |
| | color of the signal. |
| Pyrotechnic charge: | |
| Type | Colored smoke |
| • • | compositions |
| Weight: | |
| M128A1 and M129A1 | 2 oz (57 grams) |
| M194 | 70 grams |
| Initiating charge: | |
| Type | Black powder |
| Weight | 0.725 grams |
| Expelling charge: | Diedenouden |
| Type | Black powder |
| Weight Propelling charge: | 0.75 grams |
| Type | Black powder |
| Weight | 39.0 grams |
| Primer | Percussion No. 68 |
| Performance: | |
| Delay | 5.0 sec |
| Burning time: | |
| M128A1 | 6-18 sec |
| M129A1 | 6-18 sec |
| M194 | 9-18 sec |
| *Packing | 36 per box |
| | |

| NSN's: | |
|----------------------------------|--|
| M128A1 | 1370-00-301-1131 |
| M129A1 | 1370-00-301-3132 |
| M194 | 1370-00-182-3396 |
| *Packing Box: | |
| Weight | 55 lb |
| Dimensions | 15 x 13-7/16 x 13-9/32 in. |
| Cube | 1.5 cu ft |
| *Packing | 1 per inner plastic pack (PA142) 24 per metal container (M548) |
| NSN's: | , |
| M128A1 | 1370-01-341-6283 |
| M129A1 | 1370-01-342-3842 |
| *Packing Container: | |
| Weight | 53 lb |
| Dimensions | 18-19/32 x 14-19/32 x |
| | 8-19/64 in. |
| Cube | 1.3 cu ft |
| Packing Drawing | |
| *NOTE: See SC 1340/98 IL | for complete packing data |
| including NSN's. | |
| | |
| Shipping and Storage Data | <u>1</u> : |
| | |

<u>S</u>

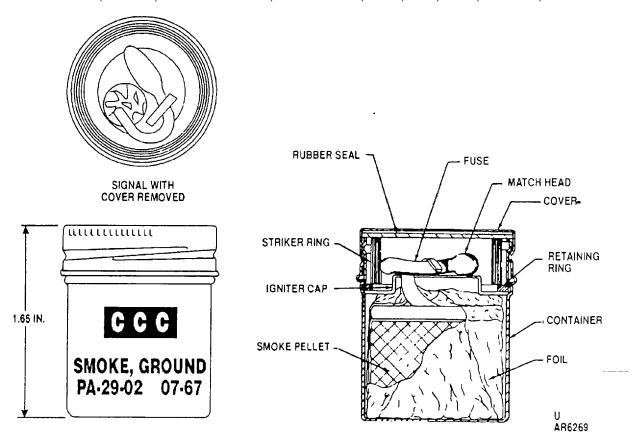
Quantity-distance class 2

| Storage compatibility | |
|-----------------------|------------------|
| group | N |
| DOT shipping class | EXPLOSIVE B |
| DOT designation | SPECIAL FIREWORK |
| · · | HANDLE CAREFULI |
| | KEEP FIRE AWAY |
| DODAC: | |
| M128A1 | 1370-L324 |
| M129A1 | 1370-L323 |
| M194 | 1370-L293 |
| Drawing number: | |
| M128A1 and M129A1 | 8797996 |
| M194 | 9255782 |
| IVI 1 3 7 | 3233102 |

References:

AMC-P 700-3-5 TM 9-1370-203-20&P TM 9-1370-203-34&P TM 9-1370-206-10

SIGNALS, SMOKE, GROUND: WHITE, M166 GREEN, M167; RED, M168; YELLOW, M169



Type Classification:

OBS MSR 11756003 (All models).

Use:

By ground troops for self-identification and location signaling.

Description:

Each signal consists of a cylindrical smoke pellet, a fuse (thermalite-type ignitacord), an igniter cap, an internal retaining ring, and a striker ring assembled in an aluminum container. The container has a screw-on cover with a rubber disk seal. The fuse is attached to one end of the smoke pellet and is coiled on top of the smoke pellet. The cut end of the fuse is dipped in match composition and is formed into a match head. Aluminum foil is folded and hand pressed around the pellet and a portion of the fuse. Two books of matches in individual hags are provided as a secondary means of igiting the fuse.

Functioning:

Ignition of the fuse is ;accomplished by friction of the striker ring against the match head. or by lighting with a match. Within 2 to 8.5 seconds, a smoke cloud is emitted that lasts for a period of 13 to 30 seconds. The smoke cloud is visible at a slant range of 3,281 feet 1,000 meters) from aircraft at an altitude of 1,000 feet (305 meters).

Difference Among Models:

Color of smoke.

Tabulated Data:

NSN's:

M1661370-00-926-1931 M1671370-00-926-1930 M1681370-00-926-1933 M1691370-00-926-1932

Tabulated Data - (Cont):

Length1.65 in. Diameter 1.25 in. Method of actuationManual Body materialAluminum Color Black markings and colored C's corresponding to smoke color Pyrotechnic charge: Type-----Colored smoke compositions Weight-----18 grams for all but M166, (28 grams) Primer -----Friction Performance: Delay-----2-8.5 sec Burning time-----13-30 sec *Packing -----240 per box; 6 per inner pack *Packing Box: Weight -----56 lb Dimensions -----15-5/8 x 13-9116 x 10-11/32 in. Cube-----1.2 cu ft

*NOTE: See SC 1340/98 IL for complete packing data including NSN's.

Shipping and Storage Data:

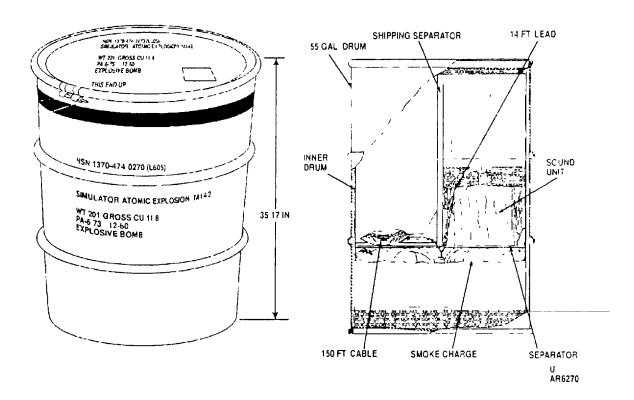
References:

AMC-P 700-3-5 TM 9-1370-203-20&P TM 9-1370-203-34&P TM 9-1370-206-10 **CHAPTER 5**

SIMIULATORS

THIS PAGE INTENTIONALLY LEFT BLANK

SIMULATOR, ATOMIC EXPLOSION: M142



Type Classification:

Std OTCM 37405.

Use:

To simulate a ground-detonated nuclear explosion.

Description:

Within the 55-gallon steel drum is an inner drum of water-resistant fiberboard housing the smoke charge, sound unit, and electric cable. The smoke charge, a pyrotechnic compound of five equal increments, is located at the bottom of the fiber drum in five cotton duck bags. A five-fingered cloth igniter bag is attached to the individual charges. Separated from the smoke charge by a circular chipboard separator is a sound unit consisting of a sound charge in a Kraft paper bag enclosed in a twine-reinforced chipboard cylinder. The sound unit is rolled in several thicknesses of cushioning material for protection during handling and transportation. A 150-foot

length of electric cable is stored adjacent to the sound unit but separated from it by a shipping separator. A 14 foot, electric lead between the ends of the cable and the squibs on the sound unit allow the sound unit to be placed at a safe distance from the drum prior to activation. The ends of the cable are also attached. to the squibs in the five-fingered igniter bag. The free ends of the 150-foot cable terminate in two alligator clips. A warning label is attached to the outside ,of each container, and one set of operating instruction is packed inside each container.

Functioning:

Prior to firing this simulator the sound unit is removed from the drum and positioned downwind the full length of its electric lead, about 14 feet. Electrical firing of the squibs in the sound unit and in the igniter bag is from a fully charged 12 or 24 volt automotive-type battery. Burning time is 1.8-2.4 seconds. The simulator produces a bright flash, a loud report, and a mushroom-shaped cloud.

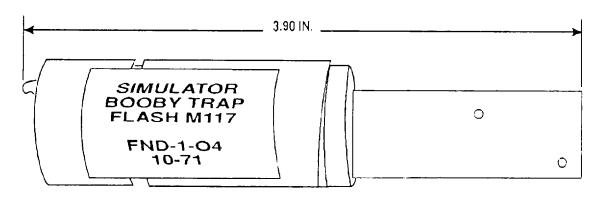
*Packing Box: **Tabulated Data:** Weight 190-199 lb NSN 1370-00-474-0270 Dimensions: Diameter 23-5/8 in. Weight loaded190-199 lb Length 35.17 in. Length......35-1/16 in. Diameter......23.9 in. Cube 11.8 cu ft *NOTE: See SC 1340/98 IL for complete pack-Method of actuation.....Electric squibs Body materialSteel ing data including NSN's. Color White w/black markings and **Shipping and Storage Data:** brown band Pyrotechnic charge: Quantity-distance class 7 Type Smoke charge Storage compatibility Weight......104 lb (1744 oz) groupQ Type Sound composition DOT shipping class EXPLOSIVE A Weight......4 lb (1814.4 grams) DOT designation EXPLOSIVE Primer Electric squib S67, DODAC 1370-L605 BP 325 Drawing number 8864243 Performance: Delay 0 sec Burning time1.8-2.4 sec References: Cloud.....Fireball, 10 ft minimum diameter AMC-P 700-3-5 *PackingOne per 55 gal

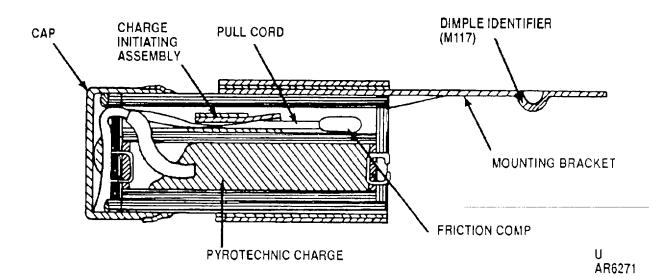
drum

TM 9-1370-203-20&P

TM 9-1370-203-34&P

SIMULATORS, EXPLOSIVE BOOBYTRAP: FLASH, M117; ILLUMINATING, M118: WHISTLING, M119





Type Classification:

Std OTCM: 36i841.

Use:

As safe boobytraps during maneuvers and in troop training to teach the installation, detection and use of boobytraps, and to install caution in troops exposed to traps set by an enemy

Description:

The simulators consists of a cylindrical outer tube and a flat, metal nailing bracket extending from one end of the tube. Located within the outer tube is a charge initiating, assembly and inner tube containing a

pyrotechnic charge. Running through the initiating assembly is a length of pull cord. One end of the cord is covered with a friction composition, the other end is coiled and a strip of tape. The M117 simulator has a dimple in the mounting bracket for additional identification at night. Issued with each simulator is a spool of tripwire, an extension spring three staples, and four nails for boobytrap installation.

Functioning:

Movement of the end of the pull cord through the charge-initiating assembly produces an ignition flash. This flash is transmitted into the flash tube directly Igniting the, pyrotechnic charge. Functioning differs among the three models. (See Tabulated Data.)

Difference Among Models:

Effect produced on initiation:

M117Explosion, flash

and sound

M118Illumination M119Whistle sound

Tabulated Data:

NSN's:

M1171370-00-028-5256 M1181370-00-028-5257 M1191370-00-028-5255

Weight loaded: M1170.14 lb M1180.14 lb M1190.15 l1b Length:

M1173.9 in. M1183.9 in. MI1.94.4 in.

Method of actuation.....Tripwire Body materialKraft paper Color White w/black

markings

Pyrotechnic charge:

Type

M117Flash composition

(loose)

M118Illumination com-

position (consoli-

dated)

M119Whistle composi-

tion (consolidated)

Weight: M1170.09 oz M1180.18 oz M1190.12 oz

Initiator Pull cord (match)!

charge initiating assembly (scratcher

assembly)

Performance:

Delay.....None

Functioning time:

M117Instantaneous

explosion

M11828 sec minimum

flame

M1192.5 to 5 sec whistle

*Packing...... 150 per box; 5 per

inner pack

*Packing Box:

Weight47 lb

Dimensions 17-1/2 x 13-11/16 x

10-23/32 in.

Cube 1.5 cu ft

*NOTE: See SC 1340/98 IL for complete packing data including NSN's.

Shipping and Storage Data:

Quantity-distance class 2 Storage compatibility

groupN

DOT shipping class EXPLOSIVE B

DOT designation SPECIAL FIRE-

WORKS HANDLE CAREFULLY KEEP FIRE AWAY

DODAC:

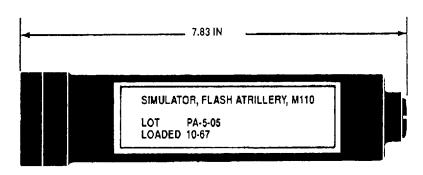
M1171370-L598 M1181370-L599 M1191370-L600 Drawing number: M1178848600

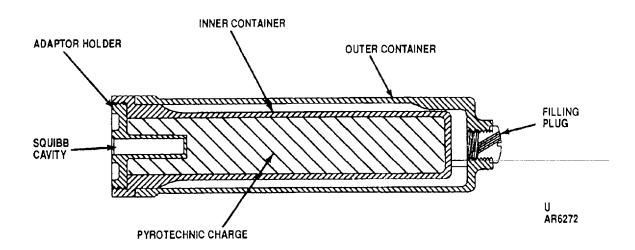
M1188848601 M1198848602

References:

AMC-P 700-3-5 TM 9-1370-203-20&P TM 9-1370-203-34&P

SIMULATOR, FLASH, ARTILLERY: M110





Type Classification:

Std OTCM 36841.

Use:

To effect battle conditions in artillery maneuvers and as a decoy in forward combat areas. Its flash closely resembles those of the 90mm Gun M2 series and the 155mm Howitzer M1 series (particularly with Charge 5).

Description:

<u>Simulator</u>. The simulator consists of an inner container and an outer container, both of black plastic. The inner container, containing the pyrotechnic charge, is closed at one end and internally threaded at the base to receive the adapter holder. The outer container seats upon the shoulder of the inner container at the base and is internally threaded to accept a filling plug at the other end. A commercial squib S93 is shipped with each

round. Preparation for tiring includes installation of the squib into the adapter holder, and pouring 70 cubic centimeters of gasoline through the filler hole into the space between the inner and outer containers.

<u>Firing Tube</u>. A locally fabricated firing tube is required to discharge the simulator. The steel tube is 10 inches long, 3 inches outer diameter, 2-9/16 inner diameter. A steel plate 3 inches in diameter by 3/4 inch thick is welded to bottom of tube.

Functioning:

The simulator is electrically activated and discharged in a locally fabricated steel firing tube. A minimum current of 1/2 ampere is required for actuation of the squib and the current source may be a battery or a blasting machine. The electric squib ignites the pyrotechnic charge and the gasoline. The simulator flash lasts slightly longer than that of the actual weapon. Its report is loud, but not comparable to the actual weapon report.

Tabulated Data:

Simulator M110:

| NSN 1370-00-935-1969 | |
|----------------------------|---------------------|
| Weight loaded | |
| Length | 7.81 in. |
| Diameter | |
| Method of actuation | Fired from tube |
| | but actuated by |
| | blasting machine or |
| | battery |
| Body material | |
| Color Black w/white label | |
| Color Black W/ Write laber | and black markings |
| Dyrotochnic charge: | and black markings |
| Pyrotechnic charge: | |
| Type Flash composition | 0.0 (0.5 |
| Weight | |
| Primer | Electric squib S93 |
| Performance: | |
| Delay | 0 sec |
| Burning time | |
| *Packing | |
| *Packing Box: | • |
| Weight | 55 lb |
| Dimensions | |
| | 10-31/32 in. |
| Cube 1.8 cu ft | 10 01/02 111. |
| Cube 1.0 cu II | |

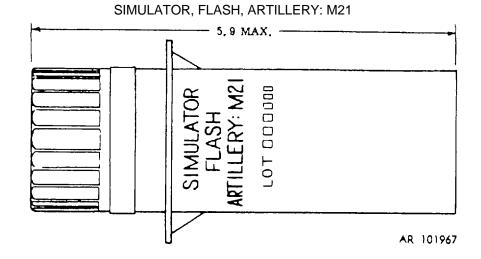
*NOTE: See SC 1340/98 IL for complete packing data including NSN's.

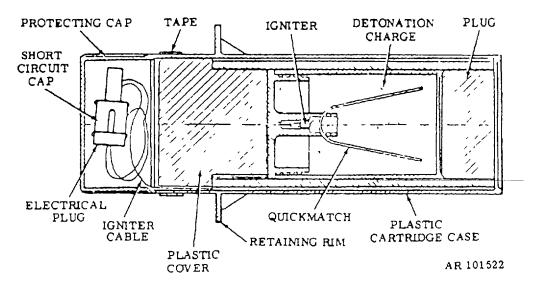
Shipping and Storage Data:

| Quantity-distance class | . 2 |
|---------------------------------|---------------------|
| Storage compatibility | |
| group | . N |
| DOT shipping class | . EXPLOSIVE B |
| DOT designation | . SPECIAL FIRE- |
| - | WORKS HANDLE |
| | CAREFULLY |
| | KEEP FIRE AWAY |
| DODAC | . 1370-L596 |
| Drawing number | . 8848614 |
| Firing Tube (Locally Fabricated | d): |
| Tube, body | |
| Length | |
| Outer diameter | |
| Inner diameter | . 2-9/16 in. |
| Plate, steel | . 3 in. diameter by |
| | 3/4 in. Thick |
| | |

References:

AMC-P 700-3-5 TM 9-1370-203-20&P TM 9-1370-203-34&P





Type Classification:

STD LCC-A (MSR 0379001).

Use:

To simulate the acoustic (bang) and optional (flash and smoke) signature of tank main gun. Firing is from the Simulator Tank Gunfire: Main Gun Weapons Effect Signature.

Description:

The cartridge consists of an outer, plastic case encompassing two sections which are taped together. The upper section is a protective cap and is removed prior to loading and firing. The hollow space within the cap houses the ignition leads and plug used to electrically initiate the cartridge. The lower section is loaded into the firing drums of the simulator and

contains the pyrotechnic charge and electrical igniter assembly. The plastic case is provided with a retaining rim which presses against the inner wall of the drum to prevent the cartridge from falling out.

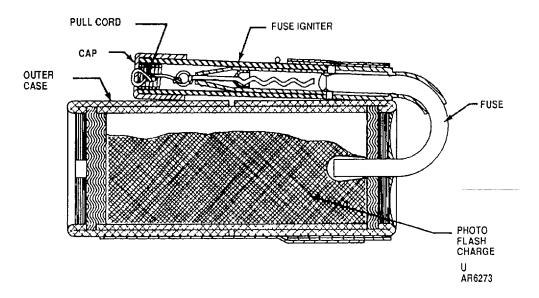
Functioning:

Nine cartridges are inserted singly into the nine firing drums of the Simulator Tank Gunfire: Main Gun Weapons Effect Signature and electrically connected by their plugs to the corresponding sockets of the firing drums. The simulator is mounted on the tank's main gun tube and each cartridge is activated electrically upon depressing the main gun trigger. The cartridges function in place to produce the audible and visual simulation of the tank gun. After each round is expended, a firing device automatically prepares the next round for firing. The simulator is adaptable to the following US combat vehicles: M60, M60A1, M60A2, M60A3, M48, M48A3, M48A5, M551, and the XM1.

| Tabulated Data: | | Packing Box: | |
|---------------------|---------------------|---------------------------|----------------------------------|
| | | Weight | 94.6 lb (4:3 kg) |
| NSN1 | 1370-01-034-1397 | | approx |
| Weight; loaded | 0.31 lb (140 grams) | Dimensions | 22-1/2 x 16 x 20-2/5 |
| Length | 5.9 in. (150mm) | | in. (572mm x |
| Diameter | | | 406mm x 520mm) |
| Diameter (overall) | , | Cube | 4.34 cu ft (0.12 cu ['] |
| Method of actuation | Electrical | | meters) |
| Body material | | | , |
| Color | | Shipping and Storage Data | a· |
| 00101 | w/white markings | omponing and otorage batt | <u></u> - |
| Pyrotechnic Charge: | w, write markings | Quantity-distance class | 1 4 |
| Type | Flash powder | Storage compatibility | 1.4 |
| | • | . , | C |
| Weight | 1.5 oz (42 ,qrams) | group | |
| Igniter | Electrical | DOT shipping class | |
| Performance: | | DOT designation | SPECIAL FIRE- |
| Burning time | Instantaneous | | WORKS HANDLE |
| Packing | 162 per box;9) per | | CAREFUILLIY |
| 3 | inner pack | | KEEP FIRE AWAY |
| | - r | DODAC | 1370-L602 |
| | | | |

Drawing Number...... 9322059





Type Classification:

Std OTCM 37524.

Use:

To simulate battle noises and effects during troop maneuvers. (On land only.)

Description:

The body of this simulator consists of a cylindrical paper tube containing a sealed charge of photoflash powder. A fuse igniter, Type M3A1, is taped to the outside of the tube, and is joined to the photoflash

charge by a safety fuse. A safety clip through the cap of the fuse igniter prevents accidental detonation. A label giving firing instructions is attached to the outside of each simulator.

Functioning:

This simulator is hand-thrown device. The pull cord-actuated igniter is of the friction type and ignites the safety fuse. The burning of the safety fuse provides a 5 to 10 second delay after igniting by jerking the pull cold and throwing the simulator. The safety fuse ignites the photoflash charge which explodes, producing a flash and a loud report.

Tabulated Data:

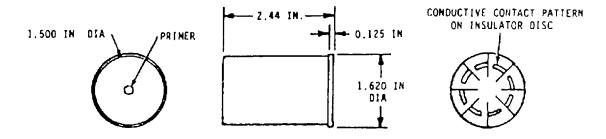
NSN1370-00-752-8124 Weight loaded 0.2 lb Length 4.30 in. Diameter 2.18 in. Method of actuation Manual pull cord Body material Kraft paper ColorWhite w/white label w/black markinas Pyrotechnic charge: Type..... Photoflash powder Weight 1.3 oz Igniter..... **Blasting Fuse** M3A1 Performance: Delay 5 to 10 sec Photoflash powder...... Instantaneous 150 per box; 5 per *Packing..... inner pack *Packing Box: Weight 65 lb Dimensions...... 23-1/4 x 13-5/8 x 15-25/32 in. Cube3.1 cu ft

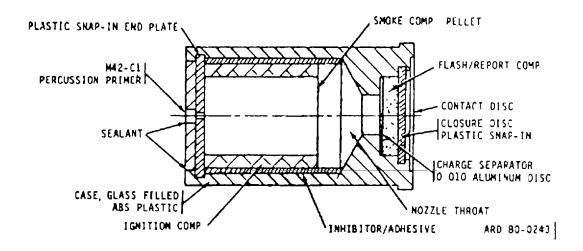
*NOTE: See SC 1340/98 IL for complete packing data including NSN's.

Shipping and Storage Data:

References:

AMC-P 700-3-5 TM 9-1370-203-20&P TM 9-1370-203-34&P SIMULATOR, LAUNCHING, ANTI-TANK, GUIDED MISSILE AND ROCKET, M22





Type Classification:

MSR 12796006.

Use:

The simulator is a part of the Multiple Integrated Laser Engagement System (MILES). It is employed with the MILES TOW, DRAGON, and VIPER firing devices. It provides a credible simulation of the weapon signature including report, flash and smoke. The simulator is common to all three weapon simulators and is fired by a common firing device.

Description:

The simulator is a three piece injection molded unit consisting of cylindrical housing with a flange on one end, a snap-in primer plate, and a snap-in closure disc for the flanged end of the unit. The primer plate has a hole in its center to accept a standard MIL-Spec primer. A preformed pellet of magnesium teflon composition is coated with a first fire composition that accelerates ignition of the pellet. This pellet is placed in a cardboard

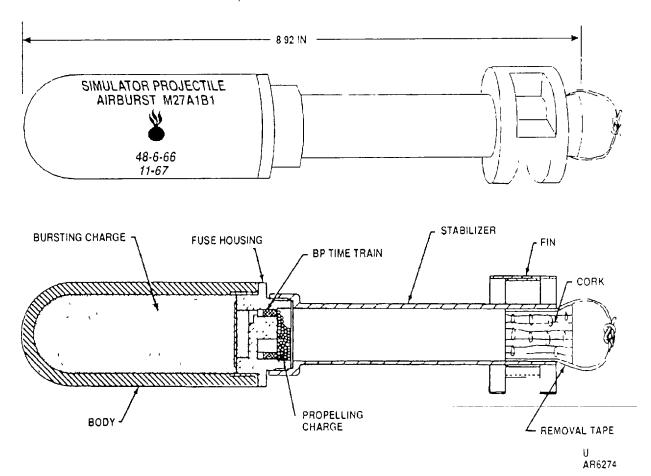
tube within the simulator and provides the flash and smoke upon functioning. The bang composition is composed of sixty milligrams of loose magnesium teflon powder and is loaded into the bang composition chamber.

Functioning:

The housing of the ATWESS assembly is cylindrical and sized to fit the LAW/VIPER launch tube. For TOW and DRAGON launch tubes, adapter rings are used to accommodate the larger tube diameters. The firing chamber is sized to accept the simulator. When the simulator is inserted and the breech door is closed and an electrical circuit is completed along the copper contacts on the face of the simulator. This circuit path must be complete for the MILES laser transmitter to fire. The simulator has a small printed circuit contact disc on its face which before it is fired provides the electrical path. When the simulator is fired, the center of the contact disc is blown out and the circuit path is broken. Thus the MILES will not fire again until a new simulator is inserted.

| Tabulated Data: | | Packing | 10/inner cartons; 24 inner cartons' |
|---|--|---|--|
| NSN | | Dooking Dov | shipping container |
| Weight Length Diameter | 62mm (2.44 in.) | Packing Box: Weight | Approx 16-18 kg (35-40 lb) |
| Method of actuation | | Dimensions | 305mm, 305mm, x 457mm (1 in. x 1 |
| Body material | Case glass filled ABS plastic | Cube | in. x 18 in.) 0.4m³ (1.5 ft:³) |
| Pyrotechnic charges: Pressed smoke composition: | | Shipping and Storage Data | į: |
| Weight Ignition composition: | 14 grams (.49 oz) | Quantity distance class Storage compatibility | 1.3 |
| Weight | 5 grams (0.1 oz) | group DOT shipping class | G EXPLOSIVE C |
| Weight Performance: | 6 grams (.02 oz) | | CARTRIDGE, FLASH |
| Bang Flash | 165dB @ 1 foot 400 ms duration, 4000°F | DODAC Drawing number | 1370-L367 11749630 |
| Smoke | White | | |

SIMULATOR, PROJECTILE AIR BURST: M27A1B1



Type Classification:

OBS MSR 11756003.

Use:

To simulate the airburst of an artillery. projectile for high-burst ranging , practice. Launching is from an M76 grenade launcher attached to an M14 rifle firing a 7.62mm Grenade Cartridge M64.

Description:

The simulator has a plastic body with a round nose containing the bursting smoke charge. This body is threaded to one end of an aluminum fuse housing

containing the propelling charge and the black powder time training for igniting the smoke charge. Threaded to the other end of the fuse housing is the stabilizer, a hollow tube with circular fin at one end. The open end of the stabilizer is closed prior to firing by a cork plug with a removal tape.

Functioning:

Flash from the M64 grenade cartridge passes through the stabilizer to ignite the propelling charge, launching the simulator, and igniting the timing train ring. After a 5 second delay, the time train ring ignites the smoke charge directly resulting in a flash, a puff of gray smoke, and a loud report.

Tabulated Data:

NSN1370-00-028-6003 Weight loaded 0.58 lb Length 8.92 in. Diameter 1.88 in. Method of actuation M76 grenade launcher Body material Plastic ColorBlue-gray w/black markings Pyrotechnic charge: Type...... Smoke composition Weight 2.2 oz Propelling charge: TypeM9 Weight...... 0.60 grams Primer None Performance: Delay..... 5.0 sec Burning time Instantaneous *Packing...... 36 per box; 9 per inner pack *Packing Box: Weight 51.3 lb Dimensions 20-3/4 x 15-1/2 x 12-1/2 in. Cube2.28 cu ft

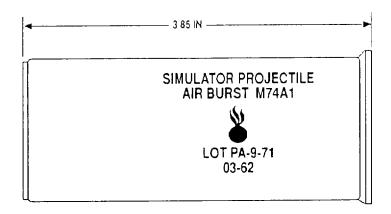
*NOTE: See SC 1340/98 IL for complete packing data including NSN's.

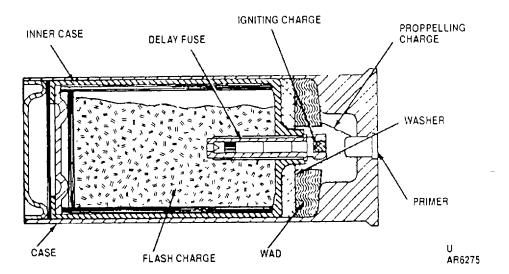
Shipping and Storage Data:

References:

AMC-P 700-3-5 TM 9-1370-203-20&P TM 9-1370-203-34&P

SIMULATOR PROJECTILE AIR BURST M74A1 AND M74





Type Classification:

Std OTCM 36841.

Use:

To simulate artillery fire air bursts.

Description:

The simulators have a one-piece aluminum case with an extracting rim, and resemble a large shotgun shell. The case contains a percussion primer mounted in the base, a black powder propelling charge, a delay fuse, and an inner case containing a flash charge.

Functioning:

The simulators are fired from Pyrotechnic Pistol AN-M8. The firing pin of the pistol strikes the primer, igniting the propelling charge. The propelling charge expels the self-contained flash charge from the case, at the same time igniting the igniting charge. The igniting charge ignites the delay fuse, and the fuse in turn, ignites the flash charge producing a bright flash and a loud noise. The total delay from actuation of the firing pin to ignition of the flash charge is 2-3 seconds. Aimed at a 45 degree elevation, the height of burst is about 100 feet.

Difference Among Models:

The primary difference is the higher reliability of the fuse in the M74A1.

Tabulated Data:

 NSN
 1370-00-028-6007

 Weight loaded
 .34 lb

 Length
 3.85 in.

 Diameter
 1.57 in.

 Method of actuation
 Pyrotechnic Pistol, AN-M8

 Body material
 Aluminum

 Color
 Black markings on aluminum

Pyrotechnic charge:

TypeFlash powder Weight 1.25 oz

Propelling charge:

Primer Percussion M39A1

Performance:

*Packing 80 per box; 10 per

inner pack

*Packing Box:

Weight 57.5 lb

Dimensions 23-7/8 x 11-1/4 x

11-3/4 in.

Cube 1.6 cu ft

*NOTE: See SC 1340/98 IL for complete pack ing data

including NSN's.

Shipping and Storage Data:

Quantity-distance class 2 Storage compatibility

groupN

DOT shipping class EXPLOSIVE B DOT designation..... SPECIAL FIRE-

WORKS HANDLE

CAREFULLY


KEEP FIRE AWAY DODAC 1370-L366

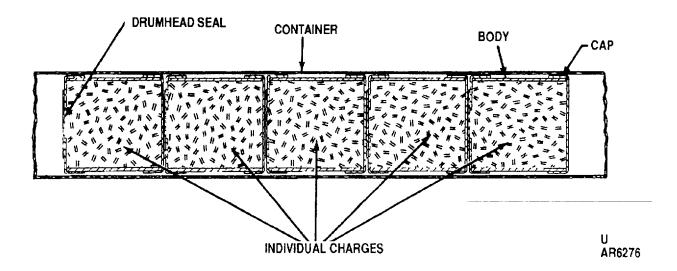
Drawing number 8848486

References:

AMC-P 700-3-5 TM 9-1095-201-15 TM 9-1370-203-20&P TM 9-1370-203-34&P

SIMULATOR, PROJECTILE AIR BURST: CHARGE, SMOKE PUFF, WHITE





Type Classification:

OBS-MSR-11756003.

Use:

To visually simulate the bursting of an artillery projectile near the ground.

Description:

Each simulator charge consists of a cylindrical shipboard tube filled with a charge of black powder and closed at each end with a straw-board cup. The bottom cap is of the drumhead type. The kraft paper drumhead allows the charge to be opened for priming. The simulators are coated with paraffin wax and packed in

paper tubes, five per tube, with a label attached to the outside of each package.

Functioning:

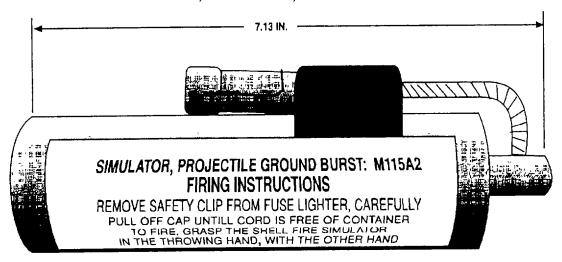
One charge is used in the smoke puff discharger (NSN 6920-00-714-9756) and fired by a percussion primer cap (NSN 1370-(0-(028-5248). The primer cap is fired by a blow from the manually actuated firing arm. The flash from the primer ignites the loose black powder in the discharger cap which ignites the charge. Burning is instantaneous.

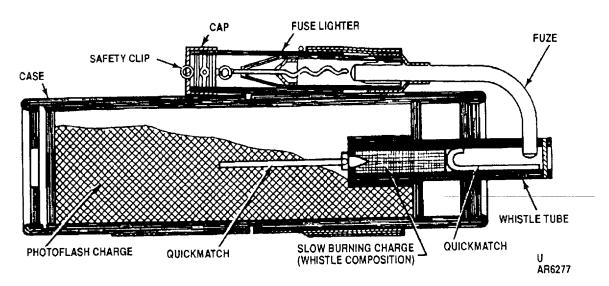
Tabulated Data:

| NSN | 1370-00-028-5249 |
|---------------|------------------|
| Weight loaded | 0.15 lb |

| Length | | Cube | 2.48 cu ft |
|---------------------|-------------------------|--|-------------------|
| Method of actuation | | *NOTE: See SC 1340/98 IL foing data including NSN's. | or complete pack- |
| Body material | Chipboard | Shipping and Storage Data | j: |
| | markings (package of 5) | Quantity-distance class Storage compatibility | 7 |
| Pyrotechnic charge: | | group | 0 |
| Type | Black powder | DOT shipping class | EXPLOSIVE A |
| Weight | 2.0 oz | DOT designation | |
| Primer | Percussion cap | DODAC | |
| Performance: | | Drawing number | 71-13-3 |
| Delay | 0 sec | <u> </u> | |
| Burring time | Instantaneous | References: | |
| *Packing | 5 per inner pack; | | |
| | 200 per box | AMC-P 700-3-5 | |
| *Packing Box: | | TM 9-1370-203-20&P | |
| Weight | | TM 9-1370-203-34&P | |
| Dimensions | 29 x 13 x 12 in. | | |

SIMULATOR, PROJECTILE, GROUND BURST: M115A2





Type Classification:

Std OTCM 37524.

Use:

To simulate battle noises and effects (shells in flight and ground explosions) during troop maneuvers (on land only).

Description:

The body of this simulator consists of a cylindrical paper tube containing a photoflash charge and a whistle assembly. The whistle assembly, extending from one end of the photo-flash charge, is a paper tube containing a slow burning whistle composition, and is joined to a fuse lighter by a length of safety fuse. The fuse lighter is

the friction type M3A1 and is taped to the outside of the simulator. A safety (clip through the cap of the fuse lighter prevents accidental detonation. A label lighter prevents accidental detonation. A label giving firing instructions is attached to the outside of each simulator.

Functioning:

This simulator is a hand-thrown device. The pull cord-actuated igniter is of the friction type and ignites the safety fuse. The burning of the safety fuse provides a 6 to 10 second delay after igniting by jerking the pull cord and throwing the simulator. the safety fuse ignites the quickmatch in the whistle assembly and the quickmatch ignites the whistle composition. Whistle time for this composition in the whistle assembly is 2 to 4 seconds. The final burning ignites the photoflash charge which explodes producing a flash and a loud report.

Tabulated Data:

ings

Pyrotechnic charge:

Type; Photoflash powder

Weight 2.2 oz

Type Whistle composi-

tion

Weight 2.0 grams
Igniter Blasting Fuse

M3A1

Performance:

Delay (Whistle 6-10 sec)

after ignition)
Burst
8-14 sec)

after ignition)

Burning time:

Photoflash powder Instantaneous

Whistle 2-4 sec

*Packing 100 per box; 5 per

inner box

*Packing Box:

Weight 67 lb

Dimensions 25-11/16 x 13-5/16

x 18-31/32 in.

Cube 3.8 cu ft

*NOTE: See SC 1340/98 IL for complete packing data

including NSN's.

Shipping and Storage Data:

Quantity-distance class 7

Storage compatibility

group Q

DOT shipping class EXPLOSIVE B

DOT designation SPECIAL FIRE-WORKS HANDLE

CAREFULLY KEEP FIRE AWAY

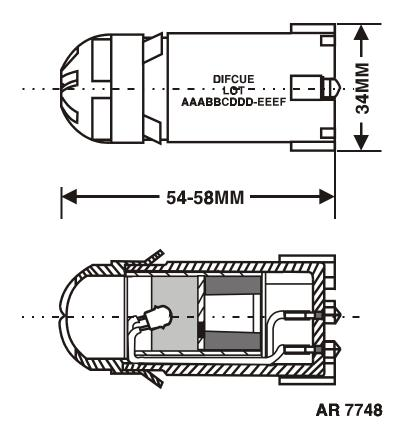
Drawing number 7549246

References:

AMC-P 700-3-5

TM 9-1370-203-20&P

TM 9-1370-203-34&P



Type Classification:

TBA

Use:

To simulate main gun fire of armored vehicles during force-on-force training exercises by the use of flash, smoke, and report.

Description:

The flare consists of an injection-molded polyethylene case which houses flash and smoke composition, electric match, leads, and contact pins. The flare is approximately 54-58 millimeters long, has a diameter of 34 millimeters on the bottom and 28 millimeters on the top, and weighs approximately 23 grams.

Functioning:

Sixty cartridges are inserted singly into the firing racks of the Main Gun Signature Simulator (MGSS) Launcher. The simulator is mounted on the side of an armored vehicle and each cartridge is activated electrically by depressing the main gun trigger. The cartridges function in place to produce the audible and visual simulation of the tank gun. After each round is expended, a firing device automatically prepares the next round for firing.

The MGSS is adaptable to the following US combat vehicles:

M1 series M60 series M48 series M551

Tabulated Data:

| 1370-01-443-6871 |
|--------------------------------------|
| 23 g |
| 54-58mm |
| 34mm bottom; |
| 28mm top |
| Fired by T15A2 |
| electric match |
| |
| Novolene 2800J |
| (Polyethylene) |
| Evoprene 964 |
| Thermoplastic |
| Elastomer |
| White |
| ,, ,,,,,,,,,,,,,,,,,,,,,,,,,,,,,,,,, |
| Flash/Smoke/ |
| Report |
| 6 gr |
| 30 per fiberboard |
| box, 12 boxes per |
| wooden box, 12 |
| wooden box, 12 wooden boxes per |
| pallet |
| panet |
| 21 lb |
| 21 lb 184 x 153 x 80 cm |
| 2.25 cu m |
| 2.23 Cu III |
| |

*Note: See SC 1340/98-IL for complete packing data including NSNs. $\,$

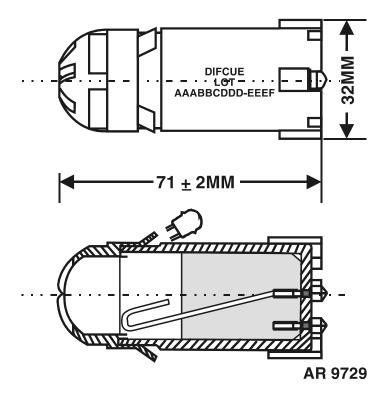
Shipping and Storage Data:

| Quantity-Distance Class | 1.3 |
|-----------------------------|--------------|
| Storage Compatibility Group | G |
| DOT Markings | SPECIAL FIRE |
| | WORKS HAN- |
| | DLE CARE- |
| | FULLY KEEP |
| | FIRE AWAY |
| DODAC | 370-LA06 |
| Drawing No | 12978470 |
| UN Markings: | |
| Proper Shipping Name | 360 AVCPS |
| 1 11 0 | MGSS |
| Identification No | UN 0430 |
| POP Marking | 4C1/Y 43 |
| | |

References:

TM 9-1370-203-20 TM 9-1370-203-34 TM 9-1370-207-10

5-24 Change 1 PIN: 017651-001



Type Classification:

Std. 5 September 2001

Use:

To simulate a direct or indirect hit during forceon-force training exercises. The simulator performs the same in either case. Laser data determines the type of hit.

Description:

The flare consists of an injection-molded polypropylene case which houses flash and star composition, electric match, leads, and contact pins. The flare is approximately 75 millimeters long, has a diameter of 31 millimeters, and weighs approximately 27 grams.

Functioning:

Thirty cartridges are inserted singly into the firing of the DIFCUE Launcher. The simulator is mounted on the side of an armored vehicle or personnel carrier. Each cartridge is activated by being hit by a laser pulse. The cartridges function in place to produce the audible and visual simulation of a shell hitting the vehicle. After each round is expended, a firing device automatically prepares the next round for firing.

The DIFCUE is adaptable to the following US combat vehicles:

M1 series M2, M3 M109A6 M577 M578 LAVs.

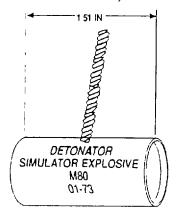
Tabulated Data: Shipping and Storage Data: Quantity-Distance Class 1.3 Weight Loaded......27 g Storage Compatibility Group...... G Length......69 - 73mm DOT Markings...... SPECIAL FIRE Diameter32mm bottom; WORKS HAN-28mm top DLE CARE-Method of Actuation.....Fired by T15 elec-**FULLY KEEP** tric match FIRE AWAY DODAC 1370-LA07 Body Material.....Polypropylene Color......White Pyrotechnic Charge: UN Markings: TypeFlash/Stars Proper Shipping Name........... 360 AVCPS Weight......6 gr MGSS Packing30 per fiberboard box, 12 boxes per POP Marking...... 4C1Y 43 wooden box, 18 wooden boxes per **References:** pallet Packing Box: TM 9-1370-203-20 Weight......4.7 lb TM 9-1370-203-34 TM 9-1370-207-10 Cube......2.25 cu m

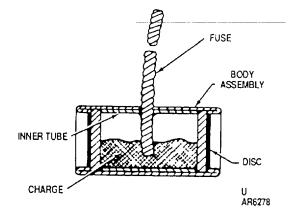
5-26 Change 2 PIN: 017651-002

CHAPTER 6
MISCELLANEOUS

THIS PAGE INTENTIONALLY LEFT BLANK

DETONATION SIMULATOR, EXPLOSIVE: M80





Type Classification:

Std AMCTC 7008 dtd 1969.

Use:

To simulate rifle or artillery fire, hand grenades, boobytraps, or land mines.

Description:

This simulator is a paper cylinder containing 3 grams of flash composition. Each end of the cylinder is closed by a disk, crimp sealed in place. A length of fuse extends from the side of the cylinder.

Functioning:

The simulator is fired by lighting the fuse with a match or similar source of flame. The burning time of the fuse provides a 4 to 7 second delay, and directly ignites the flash charge at the completion of the delay. When used for simulating boobytraps or land mines, a firing device such as a pull type, pull-release type, or pressure type may be substituted for fuse. (See TM 9-1375-213-12 for such devices).

Tabulated Data:

| Length |
|-----------------------------|
| Pyrotechnic charge |
| Type Flash composition |
| Weight 3 grams |
| Initiator Firecracker fuse |
| Performance: |
| Delay 4-7 sec |
| Burning time Instantaneous |
| *Packing 2500 per box; 50 |
| per inner pack |
| *Packing Box: |
| Weight 68 lb |
| Dimensions 24-5 x 7-11 16 x |
| 15-11 32 in. |
| Cube 3.8 cu ft |

*NOTE: See SC 134098IL for complete packing data including NSN's.

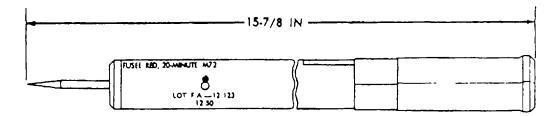
Shipping and Storage Data:

Drawing number 9234991

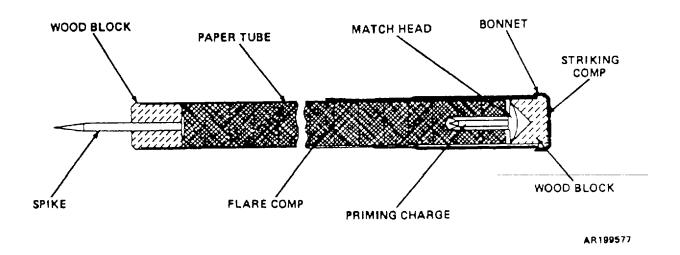
References:

AMC-P 700-3-5 TM 9-1370-203-20&P TM 9-1370-203-34&P TM 9-1375-21:3-12

FUSEE, WARNING, RAILROAD: RED, M72



AR199578



Type Classification:

Std OTCM 36841.

Use:

To outline emergency airfield boundaries under poor visibility conditions, as well as for recognition and signaling along railroad rights-of-way.

Description:

The device consists of a cylindrical paper tube filled with a red flare composition. The base of the tube is sealed with a wooden block from which a spike protrudes approximately 11/2 inches. The spike is used for securing the fusee to the ground, or to soft wood surfaces. Embedded in the firing end of the flare

composition is a priming charge and a friction type initiator. The match head of the initiator is protected by a wooden block secured to the body of the fusee by a paper bonnet. The top surface of the wooden block is coated with a striking composition for initiating the primer and a tear strip between the bonnet and the body of the fusee facilitates preparing the fusee for use.

Functioning:

Pulling the tear strip opens the paper bonnet, releases the wooden striking block, and exposes the head of the primer initiator. Rubbing the head of the initiator on the striking composition covering the wooden block ignites the initiator. The initiator ignites the priming charge, and the priming charge ignites the flare composition. Burning time is 10, 15, or 20 minutes.

Differences Between Models:

The primary difference is burning time (10, 15, 20 minutes) and length.

Tabulated Data:

| NSN's: | |
|---------------------|-----------------------|
| 10 min | 1370-00-344-2387 |
| 15 min | 1370-00-800-9973 |
| 20 min | 1370-00-096-3135 |
| Weight loaded | 0.64 lb (20 min) |
| Length | 12-1/'8 to 15-7/8 in. |
| 3. | (depending upon |
| | model) |
| Diameter | 1.0 in. |
| Method of actuation | Manual |
| Body material | Paper |
| Color | Red w/black markings |
| Pyrotechnic charge: | red Wiblack markings |
| | Illuminant compa |
| Type | Illuminant compo- |
| 107 . 1 . | sition |
| Weight | 9.0 oz, 20 min, |
| | 7.3 oz, 15 min, |
| | 4.5 oz, 10 min |
| Initiator | Friction type |
| Performance: | |
| Delay | Instantaneous |
| Burning time | 10-15-20 min |
| _ | (depending upon |
| | model) |
| Candlepower | 850 |
| *Packing | 40 per box; 10 per |
| · g ····· | in a second |

inner pack

| *Packing Box: | |
|--------------------------|---------------------------|
| Weight | 46 lb |
| Dimensions | 18-7/8 x 12-11, 16 x |
| | 8-27/32 in. |
| Cube | 1.3 cu ft |
| *NOTE: See SC 1340/98 IL | for complete packing data |
| including NSN's. | |
| | |

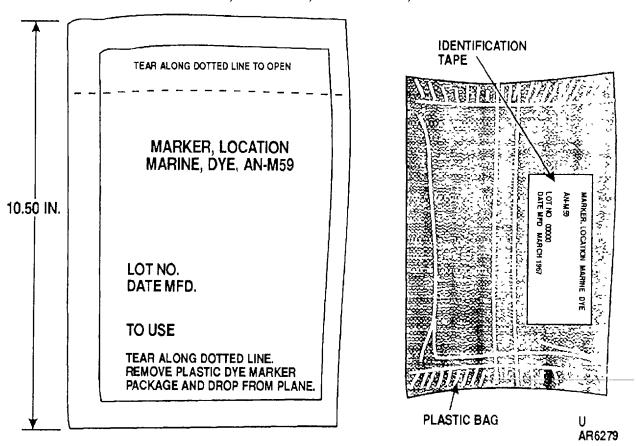
Shipping and Storage Data:

| 2 |
|----------------|
| |
| N |
| FLAMMABLE |
| SOLID |
| FUSEES |
| HANDLE |
| CAREFULLY |
| KEEP FIRE AWAY |
| |
| 1370-L50(i |
| 137()-L507 |
| 1 70-L5,0 |
| 9254991 |
| |

References:

AMC-P 700-3-5 TM 9-1370-203-20&P TM 9-1370-203-34&P

MARKER, LOCATION, MARINE: DYE, AN-M59



Type Classification:

Std OTCM 36841.

Use:

To aid aircraft navigators by providing a stationary reference point for determination of aircraft drift. It is also used to mark the location of a submarine or other objects for the attention of surface vessels.

Description:

This marker consists of a heat-sealed plastic laminate bag filled with uranine, a dye composed of soluble sodium salt and fluroescein. The marker is protected by a barrier bag overpack. Instructions are stenciled on the outer package.

Functioning:

The marker is dropped from aircraft by day over water. The marker does not burn. However, the laminate bag container ruptures upon hitting the water. The contents form a brilliant, fluorescent, emerald green slick. The slick (20 feet in diameter) is visible for at least 2 hours within a 10-mile radius at an altitude of 3,000 feet. The marker weighs 1.4 pounds.

Tabulated Data:

| 1370-00-028-6010 |
|------------------|
| 1.4 lb |
| 9.5 in. |
| 5.5 in. |
| By hand |
| Plastic |
| |

Marker:

Type Marker dye Weight 22 oz

*Packing 30 per box, 10 per

inner pack

*Packing Box:

Weight 70 lb

Cube 4.4 cu ft

*NOTE: See SC 1340/98 IL for complete packing data including NSN's.

Shipping and Storage Data:

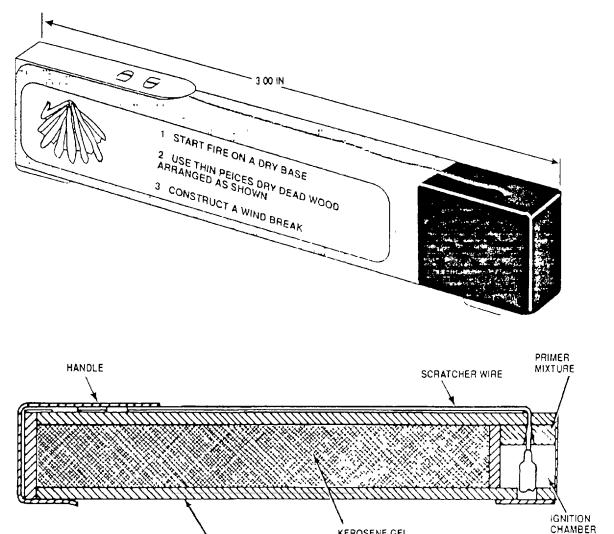
Quantity-distance class Storage compatibility group DOT shipping class

Drawing number 9224950

References:

AMC-P 700-3-5 TM 9-1370-203-20&P TM 9-1370-203-34&P

STARTER, FIRE M2



COMBUSTIBLE CONTAINER

Type Classification:

Std CCTC 2691.

Use:

Designed to be carried in a pocket of a survival kit, is used for starting fires under adverse climatic conditions, such as in wet jungles or on snowcovered terrain.

Description:

The device has a rectangular cellulose nitrate container filled with thickened kerosene, and is provided with an ignition device consisting of a match head

mixture and a pull type scratcher wire. The scratcher wire is cemented lightly to the side of the container and has a metal handle attached to the free end. There are two instruction labels one on either side of the device. The ignition end of the device is dyed red and the entire assembly is waterproof.

AR6280

Functioning:

KEROSENE GEL

Prior to operation, the ignition end of the device is pierced with the metal handle allowing air to enter the ignition chamber. Pulling the scratcher wire through the match head mixture ignites the mixture, providing ignition for the gel kerosene in the main body of the device. Burning time is four minutes.

*NOTE: See SC 1340/98 IL for complete packing data

Tabulated Data:

Performance:

*Packing Box:

Delay...... 0 sec Burning time 4 min

*Packing 500 per box

Weight 35 lb

Cube 1.12 cu ft

Dimensions 20-1/2 x 8 x 7-1/4 in.

including NSN's. NSN 1370-00-219-8566 Weight loaded 0.5 oz **Shipping and Storage Data:** Length 3 in. Width 0.5 in. Height...... 0.5 in. Quantity-distance class 2 Method of actuation Match type striker Storage compatibility group Body material Ν Amber w/purple at DOT shipping class Color one end and red at DOT designation SPECIAL FIREother; White label **WORKS HANDLE** w/black markings **CAREFULLY** Pyrotechnic charge: **KEEP FIRE AWAY** DODAC 1370-L621 Type Gel kerosene Weight Drawing number C 4-1-14 4.8 grams Initiator Friction

References:

AMC-P 700-3-5 TM 9-1370-203-12 TM 9-1370-203-20&P TM 9-1370-203-34&P TM 9-1370-208-10 By Order of the Secretary of the Army:

Official: Mitte of Shoults

MILTON H. HAMILTON Administrative Assistant to the Secretary of the Army GORDON R. SULLIVAN General, United States Army Chief of Staff

Distribution:

To be distributed in accordance with DA Form 12-34-E, Block 0854, requirements for TM 43-0001-37.

RECOMMENDED CHANGES TO EQUIPMENT TECHNICAL PUBLICATIONS SOMETHING WRONG WITH PUBLICATION FROM: (PRINT YOUR UNIT'S COMPLETE ADDRESS) THEN...JOT DOWN THE DOPE ABOUT IT ON THIS FORM. CAREFULLY TEAR IT OUT, FOLD IT DATE SENT AND DROP IT IN THE MAIL. PUBLICATION NUMBER PUBLICATION DATE **PUBLICATION TITLE** BE EXACT PIN-POINT WHERE IT IS IN THIS SPACE, TELL WHAT IS WRONG PARA-GRAPH FIGURE NO. TABLE NO. AND WHAT SHOULD BE DONE ABOUT IT. PAGE SIGN HERE

The Metric System and Equivalents

Linear Measure

Liquid Measure

1 deciliter = 10 centiliters = 3.38 fl. ounces

1 hectoliter = 10 dekaliters = 26.42 gallons

1 centiliter = 10 milliters = .34 fl. ounce

1 liter = 10 deciliters = 33.81 fl. ounces

1 dekaliter = 10 liters = 2.64 gallons

- 1 centimeter = 10 millimeters = .39 inch
- 1 decimeter = 10 centimeters = 3.94 inches
- 1 meter = 10 decimeters = 39.37 inches
- 1 dekameter = 10 meters = 32.8 feet
- 1 hectometer = 10 dekameters = 328.08 feet
- 1 kilometer = 10 hectometers = 3,280.8 feet

Weights

- 1 centigram = 10 milligrams = .15 grain
- 1 decigram = 10 centigrams = 1.54 grains
- 1 gram = 10 decigram = .035 ounce
- 1 decagram = 10 grams = .35 ounce
- 1 hectogram = 10 decagrams = 3.52 ounces
- 1 kilogram = 10 hectograms = 2.2 pounds
- 1 quintal = 100 kilograms = 220.46 pounds
- 1 metric ton = 10 quintals = 1.1 short tons

- 1 kiloliter = 10 hectoliters = 264.18 gallons

 Square Measure
- 1 sq. centimeter = 100 sq. millimeters = .155 sq. inch
- 1 sq. decimeter = 100 sq. centimeters = 15.5 sq. inches
- 1 sq. meter (centare) = 100 sq. decimeters = 10.76 sq. feet
- 1 sq. dekameter (are) = 100 sq. meters = 1,076.4 sq. feet
- 1 sq. hectometer (hectare) = 100 sq. dekameters = 2.47 acres
- 1 sq. kilometer = 100 sq. hectometers = .386 sq. mile

Cubic Measure

- 1 cu. centimeter = 1000 cu. millimeters = .06 cu. inch
- 1 cu. decimeter = 1000 cu. centimeters = 61.02 cu. inches
- 1 cu. meter = 1000 cu. decimeters = 35.31 cu. feet

Approximate Conversion Factors

| To change | То | Multiply by | To change | То | Multiply by |
|---------------|--------------------|-------------|--------------------|---------------|-------------|
| inches | centimeters | 2.540 | ounce-inches | Newton-meters | .007062 |
| feet | meters | .305 | centimeters | inches | .394 |
| yards | meters | .914 | meters | feet | 3.280 |
| miles | kilometers | 1.609 | meters | yards | 1.094 |
| square inches | square centimeters | 6.451 | kilometers | miles | .621 |
| square feet | square meters | .093 | square centimeters | square inches | .155 |
| square yards | square meters | .836 | square meters | square feet | 10.764 |
| square miles | square kilometers | 2.590 | square meters | square yards | 1.196 |
| acres | square hectometers | .405 | square kilometers | square miles | .386 |
| cubic feet | cubic meters | .028 | square hectometers | acres | 2.471 |
| cubic yards | cubic meters | .765 | cubic meters | cubic feet | 35.315 |
| fluid ounces | milliliters | 29,573 | cubic meters | cubic yards | 1.308 |
| pints | liters | .473 | milliliters | fluid ounces | .034 |
| quarts | liters | .946 | liters | pints | 2.113 |
| gallons | liters | 3.785 | liters | quarts | 1.057 |
| ounces | grams | 28.349 | liters | gallons | .264 |
| pounds | kilograms | .454 | grams | ounces | .035 |
| short tons | metric tons | .907 | kilograms | pounds | 2.205 |
| pound-feet | Newton-meters | 1.356 | metric tons | short tons | 1.102 |
| pound-inches | Newton-meters | .11296 | | | |

Temperature (Exact)

| °F | Fahrenheit | 5/9 (after | Celsius | °C |
|----|-------------|-----------------|-------------|----|
| | temperature | subtracting 32) | temperature | |